

Puget Sound Energy

Meter Upgrade Project and Schedules 171 Implementation Status Report

Reporting Period:

January 1, 2018 – December 31, 2020

Filed on January 29, 2021

Table of Contents

Introduction	3
Reporting Elements	5
Status of the Meter Upgrade Project, including geographic areas where AMI meters have beer installed and the number of meters installed	า 5
Information on customer communication results, including the number of customers who have informed PSE of their Initial Request for service under electric and natural gas Schedules 171	
The number of customers on electric and natural gas schedules 171, including a) the non-payment disconnection count, b) the bill payment assistance status, and c) status of their Schedule 171 One-Time Charge Payment	8
4. PSE costs associated with the implementation of electric and natural gas schedules 171, including capital costs and maintenance costs for information systems, meter networks, mete exchange, meter reading, and other related costs associated with providing service under electric and natural gas Schedules 171	r 9
5. Revenues associated with electric and natural gas Schedules 1711	0
6. Number of Initial Requests that did not result in a submitted and completed Service Request 1	1
7. Number of electric and natural gas Schedules 171 customers who discontinue service on Schedule 1711	2
8. PSE discussion of other issues associated with providing service under electric and natural ga Schedules 171	_

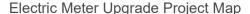
Introduction

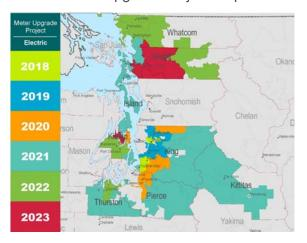
Pursuant to paragraph 32 in Order 01 of Dockets UE-180860 and UG-180861¹, Puget Sound Energy ("PSE") provides its third report of the status of PSE's Meter Upgrade Project² and of the results and costs associated with the implementation of PSE's electric and natural gas Schedules 171 Optional Non-Communicating Meter ("NCM") Service. This report reflects the meter exchange results and the Schedules 171 transactions and accounting records as of December 31, 2020, for the years of 2018-2020.

The data presented in this reporting includes preliminary and transactional data that will be supplemented and updated as data becoming available and new NCM events occurred. The costs associated with the implementation of the NCM service outlined in this report are not final and not comprehensive as this optional service requires on-going customer care, operations management, and information technology support. Additionally, some of the implementation and operation costs of electric and natural gas NCM service are recorded in the Advanced Metering Infrastructure ("AMI") implementation and operation costs, which are not included in this report.

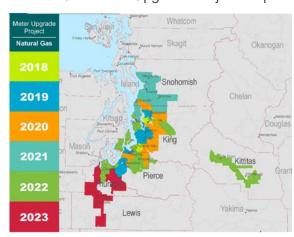
Although the new electric and natural gas Schedules 171 Optional NCM Service are available to customers in the AMI deployment area beginning on July 1, 2019, PSE's preparation and customer inquiries about the NCM service began in 2018 when PSE initiated its Meter Upgrade Project, prior to approval of the new optional service on July 1, 2019.

The two Meter Upgrade Project maps below are the areas where exchanges are anticipated by year. These maps are updated frequently and available at pse.com/meterupgrade.





Natural Gas Meter Upgrade Project Map



¹ Order 01, Order Allowing Tariff Revisions to Go Into Effect Subject to Condition, dated 1/11/2019. In Order 01 paragraph 32, the Commission orders that "Puget Sound Energy must file a status report every 6 months beginning January 31, 2020, and a final report on the status and cost of its opt-out program no later than January 31, 2026."

https://www.utc.wa.gov/_layouts/15/CasesPublicWebsite/GetDocument.ashx?docID=33&year=2018&docketNumber=180860

² https://www.pse.com/pages/meter-upgrade

In March 2019, all activities associated with PSE's Meter Upgrade Project, including the optional NCM service, were paused in accordance with Washington Governor Inslee's March 23, 2020 "Stay Home – Stay Healthy order"³. PSE then resumed all Meter Upgrade Project activities on May 5, 2020. At that time, PSE's installers, Aclara and Tribus, ramped up their installation pace gradually, allowing PSE to closely monitor field conditions and customer sentiment, especially since so many were working from home. Within two months, both Aclara and Tribus were back to their pre-pandemic pace of installations.

Since resuming their work, installers have continued to wear additional personal protective equipment ("PPE"), including face coverings, practice physical distancing at all times, and post signs at all installation sites asking passersby to maintain appropriate distance. Likewise, all customer communications (e.g., letters, emails, robocalls, etc.) continue to include reminders about the need for physical distancing, and information about PSE's COVID-19 safety measures. Talking points related to the pandemic, and added safety precautions, are available for all customer-facing staff. PSE will continue to follow the state's recommendations related to COVID-19 and adapt to any changes as needed to carry out its Meter Upgrade Project.

•

³ Governor's Proclamation 20-25, Stay Home – Stay Healthy https://www.governor.wa.gov/sites/default/files/proclamations/20-25%20Coronovirus%20Stay%20Safe-Stay%20Healthy%20%28tmp%29%20%28002%29.pdf

Reporting Elements

1. Status of the Meter Upgrade Project, including geographic areas where AMI meters have been installed and the number of meters installed.

Numbers of AMI meters and modules installation as of December 31, 2020, by quarter:

AMI meters/modules installation Count					
		Electric	Natural Gas	Total	
2017	Q4	36	30	66	
2018	Q1	385	0	385	
2018	Q2	32,505	184	32,689	
2018	Q3	67,839	14,423	82,262	
2018	Q4	73,114	30,321	103,435	
2019	Q1	58,353	43,707	102,060	
2019	Q2	52,349	28,362	80,711	
2019	Q3	53,934	42,834	96,768	
2019	Q4	54,565	40,145	94,710	
2020	Q1	46,797	32,453	79,250	
2020	Q2	20,156	17,194	37,350	
2020	Q3	61,307	51,035	112,342	
2020	Q4	65,836	56,217	122,053	
Total		587,176	356,905	944,081	

Numbers of AMI meters and modules installation as of December 31, 2020, by county:

	AMI meters/modules installation Count		Metered Customer Schedule Count⁴			
County	Electric	Natural Gas	Total	Electric	Natural Gas	Total
ISLAND				37,897		37,897
KING	499,342	277,766	777,108	579,464	479,775	1,059,239
KITSAP	12,583		12583	124,817		124,817
KITTITAS	1,208		1,208	14,918	2,024	16,942
LEWIS				2	4,278	4,280
PIERCE	74,043	65,621	139,664	127,067	166,156	293,223
SKAGIT				62,652		62,652
SNOHOMISH		13,518	13518	49	149,207	149,256
THURSTON				136,321	54,906	191,227
WHATCOM				108,610		108,610
Total	587,176	356,905	944,081	1,191,797	856,346	2,048,143

⁴ Including counts of metered rate schedules such as residential energy use electric Schedule 7 and natural gas Schedule 23; excluding counts of rate schedules that do not require a meter such as electric lighting schedules and natural gas water heater rental schedules

2. Information on customer communication results, including the number of customers who have informed PSE of their Initial Request for service under electric and natural gas Schedules 171

All customers are sent a letter notification 3-5 weeks ahead of the exchange to an AMI meter. The letter contains information about electric and natural gas Schedules 171 NCM service. Interested customers can contact PSE via phone, email or US mail to learn about the NCM service or to request the optional service. As of December 31, 2020, PSE received a total of 7,565 electric and natural gas Schedules 171 NCM service requests associated with 4,443 electric and 3,122 natural gas meters. Of these 7,565 NCM service requests, 1,571 have been completed, 812 are in progress, 2,497 were rejected, and 2,685 were cancelled.

The table below provides further details about the completed 1,571 NCM service requests. As shown, 418 (the difference between 1,571 requests and 1,153 Schedule 171 accounts) NCM service requests have been approved but were pending billing configuration in PSE's billing system as of December 31, 2020.

	NCM Service Request Form Completed and Approved	Schedule 171 Billing Initiated and NCM Meter Installed/Natural Gas Module Removed
Electric	919	715
Natural Gas	652	438
Total	1,571	1,153

3. The number of customers on electric and natural gas schedules 171, including a) the non-payment disconnection count, b) the bill payment assistance status, and c) status of their Schedule 171 One-Time Charge Payment

	Electric	Natural Gas
Schedule 171 billed accounts as of 12/31/2020	715	438
Number of Schedule 171 accounts with non-payment	10	3
disconnection during 1/1/2017-12/31/2020		
Number of Schedule 171 accounts with bill payment	15	12
assistance during 1/1/2017-12/31/2020, including		
pledges from the federal government, PSE or		
organizations that provide assistance through PSE		
Count of Schedule 171 One-Time Charge ⁵	69	16
7/2019-12/2020		

⁵ Schedule 171 One-Time Charge is applicable to the NCM service request made by a customer at a point of delivery where an AMI meter has already been installed.

4. PSE costs associated with the implementation of electric and natural gas schedules 171, including capital costs and maintenance costs for information systems, meter networks, meter exchange, meter reading, and other related costs associated with providing service under electric and natural gas Schedules 171

The following table summarizes some of the capital costs and maintenance costs associated the implementation of electric and natural gas schedules 171. The NCM service related costs that are recorded within the Meter Upgrade Project costs during 2018, 2019, and 2020 are not included in the table below.

	2018 Note 1	2019 Note 1	2020 Note 1	1/2018- 12/2020 ^{Note 1}
Electric NCM Installation Costs	\$0	\$15,277	\$40,559	\$55,836
Gas NCM Installations	\$0	\$23,003	\$23,042	\$46,045
Electric NCM Reading Set-up				
Costs	\$0	\$0	\$45,870	\$45,870
Gas NCM Reading Set-up				
Costs	\$0	\$0	\$16,830	\$16,830
Electric NCM Reading Costs Note 2	\$0	\$0	\$15,978	\$15,978
Gas NCM Reading Costs Note 2	\$0	\$0	\$11,495	\$11,495
Electric NCM Customer Service and Project Management	•	•	***	444949
Related Costs Note 3	\$0	\$0	\$14,042	\$14,042
Gas NCM Customer Service				
and Project Management Related Costs Note 3	\$0	\$0	\$10,341	\$10,341
NCM Information System				
Capital Costs Note 2	\$1,521,425	\$2,280,046	\$12,291	\$3,813,761

Note 1: The NCM service related costs that are recorded within the Meter Upgrade Project costs during 2018, 2019, and 2020 are not included in the amount.

Note 2: Amount reflects the manual metering reading costs that have been invoiced by the contractor by December 31, 2020.

Note 3: Amount reflects December 2020 results of the labor costs associated with customer care staff and the project team working on the management of NCM service operations.

Note 4: The NCM information system capital costs are the costs associated with SAP work management and interface configuration and programming changes to support the NCM service. The works include adding new rate schedules and charges, enabling NCM service request tracking, expanding bi-monthly meter reading and billing functionality, automating customer NCM communication, and integrating and testing systems.

5. Revenues associated with electric and natural gas Schedules 171

Schedule 171		Bi-Monthly Service Charge	One-Time Charge		
For the period of 7/2019-12/2020	Per Meter	Total Billed	Per Meter	Total Billed	
Electric	\$15	\$50,685	\$90	\$6,210	
Natural Gas	\$15	\$29,745	\$50	\$800	

6. Number of Initial Requests that did not result in a submitted and completed Service Request

As of December 31, 2020, PSE received 7,565 NCM service requests. 2,685 requests have been cancelled by customers and 2,497 NCM requests have been rejected by PSE per the terms and conditions of Schedule 171. As outlined in electric and natural gas Schedules 171, this optional non-communicating meter service is available only to residential customers residing in a single-family dwelling (or a multi-plex residence of up to four units) that are in the area where PSE has started the deployment of AMI meter upgrade. In addition, customers have to complete a NCM service request and meet the requirements and responsibilities for service outlined in the tariff schedules.

7. Number of electric and natural gas Schedules 171 customers who discontinue service on Schedule 171

As of December 31, 2020, the NCM optional service with 65 electric or natural gas accounts have been discontinued, 10 at customer request and 54 because of that the initial NCM customers have moved out. One NCM service was discontinued by PSE because PSE personnel had not been able to read the meter for four consecutive months as provided for in PSE's electric and natural Schedules 1716 section 8:

- 8. The Company may refuse or revoke the Installation of a non-communicating meter at the Customer's premises for reasons including but not limited to the following conditions:
 - a. no meter reading for four consecutive calendar months when safe access is not available for the Company's personnel and standard equipment;
 - b. current or past incidents of Customer meter tampering;
 - current or past incidents of Customer impeding the Company's access to meter to obtain meter reads, perform maintenance or to disconnect meter for non-payment of Gas Service; or
 - d. incidents of service disconnection for non-payment (of Customer's electric and/or natural gas accounts for communicating and/or non-communicating meters) twice within the prior 12-month period.

⁶ Electric Schedule 171: https://www.pse.com/-/media/Project/PSE/Portal/Rate-documents/Electric/elec_sch_171.pdf Natural gas Schedule 171: https://www.pse.com/-/media/Project/PSE/Portal/Rate-documents/Gas/gas_sch_171.pdf

8. PSE discussion of other issues associated with providing service under electric and natural gas Schedules 171

A. Challenges with Manual Meter Reading

For two decades, PSE has not had to manually read meters to gather the usage information for billing for almost 100% of its meters. All of PSE's systems have been designed to collect meter reads wirelessly since the installation of AMR technology in the late 1990s. The reintroduction of manual reading has required the creation of entirely new internal and external processes, and company and IT structure changes.

Aside from the PSE structures and processes needed, customer expectations and behaviors have changed; customers have naturally adapted to no longer having to provide regular access to the meter for reading. Residences have been altered to include fences, locked gates, planted vegetation, siding, and decoration around the meter face. This can make a manual meter read difficult. In addition to the physical impediments to reading the meter, the necessity of having someone on customers' property is a change for the customers. Even customers who are requesting NCM are needing time to discuss and understand that PSE will now need access to their property on a regular basis.

The set up and execution of efficient internal and external processes that support the manual meter reading system for the electric and natural gas Schedules 171 NCM service in an era of wireless reading has proved difficult. PSE did not previously have a group that focused on manually reading meters, so this new optional NCM service has necessitated the acquisition of additional resources. Additionally, since meters have not needed to be read manually, customers who participate in the NCM service are not accustomed to making their yard accessible for PSE's meter reader.

B. New Customer Communication and Education Needs

PSE is respectful of its customers' preferences regarding the optional NCM service. As such, PSE has implemented a robust communications and education process to provide customers with the opportunity to discuss and ask questions about the NCM service and the Meter Upgrade project. This approach requires extensive and in-depth conversation with customer; PSE's customer communication team has consistently found that customers have both incorrect information and numerous questions on a variety of topics that may be tangentially connected to the meter. This has required shifting priorities and dedicating resources to meet the new customer needs has led to a large variance in how long customer care and communication processing takes.

PSE customers have never had a metering choice; this customer choice has created a need for enhanced communication and education around meters that was previously not necessary. The meter and its technology is not something that customers had to think much about and the general understanding of metering technology is low. PSE has been diligently working to ensure that customer's questions are answered in a timely fashion and they are given the information needed to make an informed choice on their metering. These questions have

included such topics as RF⁷ v. EMF⁸, how the different metering types work, what to expect for installation, "dirty electricity", as well as 5G⁹ and if it is related to AMI, just to name a few. A simplest request to participate in the NCM service takes a little less than an hour from initial request to have arrangement on an NCM installation, but other cases have taken over 50 hours of employee time from initial request to NCM installation arrangement. PSE communicates with customers through a variety of mediums and also may need to engage multiple departments including the call center (which has a specialized back office team - staffed every business day to meet the communication needs of customers interested in NCM service), communications outreach, escalated complaints, legal, and the Meter Upgrade Project teams. This depth of resources is required to educate and answer customer questions so that they understand their decision of whether or not to choose this optional NCM service.

C. Extended NCM Installation Timeline

PSE has found the installation time for a NCM to be extended mainly due to the following reasons:

- First, some customers experience a long timeline to have a NCM installed, which is based on whether PSE's Meter Upgrade Project has reached their area. As shown in section 1 above, the Meter Upgrade Project is a multi-year process. PSE has received requests for NCM service from customers in an area that is not scheduled to have the AMI upgrade for another year, so these customers will need to wait until the AMI and NCM services become available in an area. The call center's specialized back office team has been working through these requests as AMI and NCM services becomes available.
- Second, PSE's business process is designed to give customers adequate time to return
 the completed NCM service request form to finalize their optional metering choice. To
 date, PSE is experiencing several weeks to months for customers to return the required
 NCM form, and sometimes customers do not return the NCM form at all, which means
 that it can take months to move a NCM service request forward.
- Third, with regard to natural gas NCM implementation, installation time has been extended due to limited crew availability. PSE's natural gas first response group has been designated to perform the task of removing the modules for natural gas meters that are going to be served with the optional NCM service. The natural gas first response group, however, is foremost responsible for any safety related work. The natural gas communicating module removal work for the NCM service is secondary to the safety related work, which can slow the removal of the modules to enable NCM service.
- Finally, to date, the on-going COVID-19 pandemic has had the biggest impact of all. In accordance with Governor Inslee's "Stay Home Stay Healthy order", NCM installations were paused on March 25, 2020, along with manual meter reads in the field. While all PSE's Meter Upgrade Project operation (including both AMI meters and non-communicating meters) was permitted to resume on May 5, 2020, the installation pace has increased gradually, allowing PSE to closely monitor field conditions and customer sentiment. Additional safety measures, including face coverings and physical

⁸ radiofrequency electromagnetic fields

⁷ radio frequency

⁹ 5th generation of mobile networks (5G)

distancing, were implemented, and external messaging was revised to communicate these measures – especially with so many customers now working from home. Still, it remains to be seen how comfortable customers will be having (or noticing) someone on their property, particularly during a pandemic, and how that will impact PSE's ability to collect manual NCM reads.