

## Washington State Board of Pilotage Commissioners

## **2011 ANNUAL REPORT**

## **2011 ANNUAL REPORT**

## **BOARD OF PILOTAGE COMMISSIONERS**

RCW 88.16.035(1)(f)

## **TABLE OF CONTENTS**

SECTION:	PAGE(S)	
1	1-2	<u>FOREWORD</u>
2	3-4	BOARD MEMBERS & EXPENSES
3	5	LICENSED PILOTS
4	7-15	TOTAL PILOTAGE ASSIGNMENTS BY DISTRICT
5	16-18	ANNUAL EARNINGS OF INDIVIDUAL PILOTS
6	19-22	ANNUAL EXPENSES OF PILOTAGE DISTRICTS
7	23-28	PILOTAGE TARIFFS
8	29	INCIDENT REPORTS & MARINE SAFETY OCCURENCES
9	31	PETITIONS FOR VESSEL EXEMPTION
10	33	PILOT EXAMINATIONS & TRAINING PROGRAMS

The following reports and manuals are the source documents for preparation of this annual report and are on file at the office of the Board of Pilotage Commissioners, 2901 Third Avenue, First Floor, Seattle, WA 98121.

- Puget Sound Pilots and Subsidiary Special-Purpose Consolidated Financial
   Statements & Independent Auditor's Report (Modified Accrual Basis); 2011/2010
- Port of Grays Harbor Audited Financial Information,
   Pilotage Services Department, Statement of Revenues & Expenses; 2011
- By-laws and Operating Rules (Puget Sound District)
- Oil Tanker Movement Reports (Puget Sound District)
- LOA Zone Reports (Puget Sound District)
- Earned Revenue Reports (Puget Sound District)
- Quarterly Pilotage Reports (Grays Harbor District)
- Pilotage Activity Reports (Grays Harbor District)

## 1 FOREWORD

## Piloting Activity in Washington State

The Puget Sound Pilots made a total of 7,490 vessel moves, resulting in 7,619 piloting assignments in 2011. This is an increase in vessel moves and assignments from the previous year. The average number of full-time pilots decreased to 52.58 in 2011. The average annual number of assignments per pilot was 148 or approximately 12 assignments per month in 2011 as compared to assignments of 132 annually and 11 per month in 2010.

The Grays Harbor Pilots had a total of 155 piloting assignments in 2011, resulting from 72 vessels arrivals. There were 67 vessel arrivals generating 170 piloting assignments in 2010. The Port of Grays Harbor employed two full-time pilots.

## 2011 Tariff Hearings

The Board of Pilotage Commissioners is required by RCW 88.16.035(1)(e) to annually fix pilotage tariffs. The Board, along with major stakeholders, decided to transition from a fiscal year tariff approach to a calendar year tariff. Since both current tariffs for the Puget Sound and Grays Harbor Pilotage Districts expired in mid-year they were extended through December 31, 2011. Public hearings were held in the last quarter of the year to set new tariffs for the following calendar year beginning January 1, 2012.

In the **Puget Sound Pilotage District**, separate written proposals were submitted by the Puget Sound Pilots and the Pacific Merchant Shipping Association for the 2012 tariff year. Financial data used in this tariff hearing included the previous year's audited financial statement in addition to current-year unaudited data as well as some late-year projected data. The proposed tariff reflected one new tariff category and a range of adjustments as follows:

- 1) The Board considered a new tariff category proposed by PSP called the Variable Expense Component (VEC). PSP proposed a VEC charge of \$700 per pilot assignment. PMSA opposed the addition of this new line item.
- 2) The Board considered a range of across-the-board tariff adjustments between a decrease of 10% and an increase of 6.8% excluding the Training Surcharge Category and the Transportation to Vessels on Puget Sound Category. The low end of the range was proposed by the Pacific Merchant Shipping Association and the high end of the range was proposed by the Puget Sound Pilots. Also, the Board considered an adjustment to the Transportation Charge portions of the British Columbia Direct Transit Charge. PSP proposed a 2% increase. PMSA proposed no increase. The Board's decision reflected no change to the current tariff no new VEC category, no adjustments up or down in any of the tariff categories. *Effective from 0001 hours on January 1, 2012 through 2400 hours on December 31, 2012*.

In the **Grays Harbor Pilotage District**, the tariff was adopted as proposed, reflecting an effective overall decrease to the tariff of 3% or \$159 per pilotage job. *Effective from 0001 hours on January 1, 2012 through 2400 hours on December 31, 2012*.

## Legislation

There was no proposed or adopted legislation during the 2011 Legislative Session that pertained to the Pilotage Act.

## Statements of Policy

Two Statements of Policy were adopted by the Board this year that are available on our web site at <a href="https://www.pilotage.wa.gov">www.pilotage.wa.gov</a>

<u>January 13, 2011</u>: Proration of Stipends to Pilot Trainees Who Request a Change in Stipend Status at Times Other Than the Beginning or End of a Month

<u>September 8, 2011</u>: Interpretation of the phrase "Is over the age of twenty-five years and under the age of seventy years" as used in RCW 88.16.090(2)(a)(ii) and the phrase "...reaching the age of seventy" as used in RCW 88.16.102.

## Rule-Making

**WAC 363-116-070: Collection of Fees.** Annual pilot license fees increased by \$500 to \$6,500. *Effective January 1, 2011.* 

**WAC 363-116-300:** Pilotage Rates for the Puget Sound Pilotage District. The "Training Surcharge" increased by \$5 to \$15 for each pilot trainee receiving a stipend for assessment on each pilotage assignment. *Effective January 1, 2011*.

**WAC 363-116-360: Exempt Vessels.** A 50% increase was applied to most all categories of vessel exemption fees. In addition, a new size category was created which covers smaller yachts measuring up to and including 50 feet LOA. *Effective January 1, 2011*.

WAC 363-116-086: Challenges to Board Actions Concerning Licensing Determinations and Appeal Procedures. This new WAC sets forth the procedures for challenging the Board's determinations made pursuant to WAC 363-116-080 as to whether a trainee should be issued a pilot license; and includes express notice requirements, procedures for any adjudicative proceeding and pre hearing discovery, and the scope of any hearing and related procedures. It is a mechanism to handle those challenges by pilot trainees who are not continued in a training program as well as those who are continued in a training program. This rule completes the complement of procedures necessary to address challenges to written pilot exams, simulator evaluations and now, training programs. *Effective October 22, 2011*.

## Setting the Number of Pilots

The Board will, from time to time, set the number of pilots to be licensed in each pilotage district that is best calculated to optimize the operation of a safe, fully regulated, efficient, and competent pilotage service. (WAC 363-116-065)

	Oct 12, 2006	April 8, 2010	Sept 30, 2010				
Puget Sound	57	54	52				
Grays Harbor	The number of pilots will increase from 2 to 3 upon the next candidate						
	becoming succ	cessfully license	d.				

## 2 BOARD MEMBERS & EXPENSES

## **COMMISSIONERS**

	<u>APPOINTED</u>	TERM EXPIRES
<u>CHAIR</u> Captain Harry Dudley	11/1/1999	N/A
REPRESENTING THE PUBLIC AT LARGE Charles Adams	9/29/2009	12/26/2012
Edmund I. Kiley	1/14/2010	12/26/2013
REPRESENTING AMERICAN SHIPPING		
Captain Craig Lee - BP Shipping (USA)	1/25/2002 10/24/2003 12/27/2007	12/26/2011
REPRESENTING FOREIGN SHIPPING		
Doug Coburn - General Steamship Corp	5/5/2010	12/26/2012
REPRESENTING THE PILOTS  Captain Pat Hannigan - Puget Sound Pilotage District	12/26/2004 1/22/2009	12/26/2012
Captain Don Mayer - Puget Sound Pilotage District	12/27/2011	12/26/2015
Captain Richard McCurdy - Puget Sound Pilotage District	3/1/2010	12/26/2011
REPRESENTING WA. STATE DEPARTMENT OF ECOLOGY		
Norm Davis - Spill Prevention, Preparedness & Response Program	4/15/2005	
REPRESENTING THE MARINE WATER ENVIRONMENT		
Elsie Hulsizer	9/1/2007 1/27/2011	12/26/2014
LEGAL COUNSEL		
Guy Bowman	8/1/2008	
STAFF Peggy Larson, Executive Director Shawna Erickson, Sr. Project Director	12/8/1982 1/27/2010	

The Board is comprised of the Assistant Secretary, Ferries Division, Department of Transportation or his designee; the Director of the Department of Ecology, or his designee; and seven members appointed by the governor. Each appointed member's term is for four years.

## 2 BOARD MEMBERS & EXPENSES (cont'd)

## **ANNUAL EXPENSES**

#### **BOARD OPERATING EXPENSES**

Salaries and Benefits	\$	163,005
Goods and Services		67,670
Trainee Stipends		185,936
Travel		8,672
TOTAL EXPENDITURES	\$_	425,283

The Board of Pilotage Commissioners is a non-appropriated agency whose operating revenue is derived exclusively from pilot license fees and other ancillary fees as authorized in Chapter 88.16.RCW. The Board receives no General Fund appropriation. The Board's biennial budget is reviewed by the State Legislataure but legislative spending authority is not required.

Pilot trainee stipends are funded by a tariff surcharge specified in WAC 363-116-300 and paid to each trainee at a monthly rate of \$6,000 if the stipulations found in WAC 363-116-078(10) are met.

## 3 LICENSED PILOTS

## **PUGET SOUND DISTRICT**

	at 12/31/11	or retirement
		Years
PILOT	Lic#	Licensed
	147	16.1
BLAKE, Michael	163	5.5
BOUMA, Blair	181	0.4
BRUSCO, David	180	1.8
BUJACICH, Jack	164	5.5
BUNDREN, William	119	25.8
CARLSON, Ivan	165	5.5
COE, Frantz (Andy)	142	19.7
EMERSON, Larry	126	24.0
ENGSTROM, Carl	133	21.9
ENGSTROM, Victor	162	6.7
GIESE, Peter	143	19.2
GROBSCHMIT, David	169	4.6
HANNIGAN, Patrick	108	29.6
HANNUKSELA, James	175	3.1
HARRIS, John	123	24.0
HENSHAW, Brian	155	11.4
HURT, Gary	158	10.6
JACOBS, Thomas	131	22.0
JOHNSON, Marin	<i>157</i>	11.1
JUSTICE, Verne	128	22.9
KALVOY, Jostein	170	4.6
KELLY, Patrick	167	5.4
KLAPPERICH, Eric	172	3.9
KNOWLES, Burton	150	15.7
LARSON, Christopher	151	15.2
MACKENZIE, Delmar	124	24.0
MARMOL, Edmund	171	4.3
MAYER, Donald	121	25.4
McCURDY, Richard	141	19.7
MENDENHALL, Michael	92	34.9

PILOT         Lic #         Licensed           MICHELSON, Bruce         136         21.5           MORENO, Stephan         178         2.1           MORK, Stuart         159         10.5           NEWMAN, Alec         125         24.0           NIEDERHAUSER, John         132         14.7           PETKE, Lyle         137         20.8           SANDERS, David         152         14.7           SCOGGINS, John         161         6.9           SCRAGG, John         181         1.5           SEMLER, Joseph         156         11.2           SEMLER, Stephen         174         3.6           SEYMOUR, Lawrence         177         2.5           SHAFFER, Daniel         116         26.5           SHAFFER, James         145         19.2           SHULER, Mark         154         13.8           SLIKER, William         166         5.5           SORIANO, Donald         122         25.1           THORESON, George         176         3.1           vonBRANDENFELS, Eric         148         16.1           WARD, John K.         168         5.3           WARD, Jonathan E.         160		at 12/31/11	or rettrement
MICHELSON, Bruce       136       21.5         MORENO, Stephan       178       2.1         MORK, Stuart       159       10.5         NEWMAN, Alec       125       24.0         NIEDERHAUSER, John       132       14.7         PETKE, Lyle       137       20.8         SANDERS, David       152       14.7         SCOGGINS, John       161       6.9         SCRAGG, John       181       1.5         SEMLER, Joseph       156       11.2         SEMLER, Stephen       174       3.6         SEYMOUR, Lawrence       177       2.5         SHAFFER, Daniel       116       26.5         SHAFFER, James       145       19.2         SHULER, Mark       154       13.8         SLIKER, William       166       5.5         SORIANO, Donald       122       25.1         THORESON, George       176       3.1         vonBRANDENFELS, Eric       148       16.1         WARD, John K.       168       5.3         WARD, Jonathan E.       160       8.3         WILDES, Gordon       173       3.9         WOOD, Micheal       134       21.8			Years
MORENO, Stephan         178         2.1           MORK, Stuart         159         10.5           NEWMAN, Alec         125         24.0           NIEDERHAUSER, John         132         14.7           PETKE, Lyle         137         20.8           SANDERS, David         152         14.7           SCOGGINS, John         161         6.9           SCRAGG, John         181         1.5           SEMLER, Joseph         156         11.2           SEMLER, Stephen         174         3.6           SEYMOUR, Lawrence         177         2.5           SHAFFER, Daniel         116         26.5           SHAFFER, James         145         19.2           SHULER, Mark         154         13.8           SLIKER, William         166         5.5           SORIANO, Donald         122         25.1           THORESON, George         176         3.1           vonBRANDENFELS, Eric         148         16.1           WARD, John K.         168         5.3           WARD, Jonathan E.         160         8.3           WILDES, Gordon         173         3.9           WOOD, Micheal         134	PILOT	Lic#	Licensed
MORK, Stuart       159       10.5         NEWMAN, Alec       125       24.0         NIEDERHAUSER, John       132       14.7         PETKE, Lyle       137       20.8         SANDERS, David       152       14.7         SCOGGINS, John       161       6.9         SCRAGG, John       181       1.5         SEMLER, Joseph       156       11.2         SEMLER, Stephen       174       3.6         SEYMOUR, Lawrence       177       2.5         SHAFFER, Daniel       116       26.5         SHAFFER, James       145       19.2         SHULER, Mark       154       13.8         SLIKER, William       166       5.5         SORIANO, Donald       122       25.1         THORESON, George       176       3.1         vonBRANDENFELS, Eric       148       16.1         WARD, John K.       168       5.3         WARD, Jonathan E.       160       8.3         WILDES, Gordon       173       3.9         WOOD, Micheal       134       21.8         Number of pilots as of 12/31/10:       53         Number of new pilots in 2011:       1	MICHELSON, Bruce	136	21.5
NEWMAN, Alec         125         24.0           NIEDERHAUSER, John         132         14.7           PETKE, Lyle         137         20.8           SANDERS, David         152         14.7           SCOGGINS, John         161         6.9           SCRAGG, John         181         1.5           SEMLER, Joseph         156         11.2           SEMLER, Stephen         174         3.6           SEYMOUR, Lawrence         177         2.5           SHAFFER, Daniel         116         26.5           SHAFFER, James         145         19.2           SHULER, Mark         154         13.8           SLIKER, William         166         5.5           SORIANO, Donald         122         25.1           THORESON, George         176         3.1           vonBRANDENFELS, Eric         148         16.1           WARD, John K.         168         5.3           WARD, Jonathan E.         160         8.3           WILDES, Gordon         173         3.9           WOOD, Micheal         134         21.8           Number of pilots as of 12/31/10:         53           Number of new pilots in 2011:         1 <td>MORENO, Stephan</td> <td>178</td> <td>2.1</td>	MORENO, Stephan	178	2.1
NIEDERHAUSER, John         132         14.7           PETKE, Lyle         137         20.8           SANDERS, David         152         14.7           SCOGGINS, John         161         6.9           SCRAGG, John         181         1.5           SEMLER, Joseph         156         11.2           SEMLER, Stephen         174         3.6           SEYMOUR, Lawrence         177         2.5           SHAFFER, Daniel         116         26.5           SHAFFER, James         145         19.2           SHULER, Mark         154         13.8           SLIKER, William         166         5.5           SORIANO, Donald         122         25.1           THORESON, George         176         3.1           vonBRANDENFELS, Eric         148         16.1           WARD, John K.         168         5.3           WARD, Jonathan E.         160         8.3           WILDES, Gordon         173         3.9           WOOD, Micheal         134         21.8           Number of pilots as of 12/31/10:         53           Number of new pilots in 2011:         1	MORK, Stuart	159	10.5
PETKE, Lyle         137         20.8           SANDERS, David         152         14.7           SCOGGINS, John         161         6.9           SCRAGG, John         181         1.5           SEMLER, Joseph         156         11.2           SEMLER, Stephen         174         3.6           SEYMOUR, Lawrence         177         2.5           SHAFFER, Daniel         116         26.5           SHAFFER, James         145         19.2           SHULER, Mark         154         13.8           SLIKER, William         166         5.5           SORIANO, Donald         122         25.1           THORESON, George         176         3.1           vonBRANDENFELS, Eric         148         16.1           WARD, John K.         168         5.3           WARD, Jonathan E.         160         8.3           WILDES, Gordon         173         3.9           WOOD, Micheal         134         21.8           Number of pilots as of 12/31/10:         53           Number of new pilots in 2011:         1	NEWMAN, Alec	125	24.0
SANDERS, David       152       14.7         SCOGGINS, John       161       6.9         SCRAGG, John       181       1.5         SEMLER, Joseph       156       11.2         SEMLER, Stephen       174       3.6         SEYMOUR, Lawrence       177       2.5         SHAFFER, Daniel       116       26.5         SHAFFER, James       145       19.2         SHULER, Mark       154       13.8         SLIKER, William       166       5.5         SORIANO, Donald       122       25.1         THORESON, George       176       3.1         vonBRANDENFELS, Eric       148       16.1         WARD, John K.       168       5.3         WARD, Jonathan E.       160       8.3         WILDES, Gordon       173       3.9         WOOD, Micheal       134       21.8         Number of pilots as of 12/31/10:       53         Number of new pilots in 2011:       1	NIEDERHAUSER, John	132	14.7
SCOGGINS, John         161         6.9           SCRAGG, John         181         1.5           SEMLER, Joseph         156         11.2           SEMLER, Stephen         174         3.6           SEYMOUR, Lawrence         177         2.5           SHAFFER, Daniel         116         26.5           SHAFFER, James         145         19.2           SHULER, Mark         154         13.8           SLIKER, William         166         5.5           SORIANO, Donald         122         25.1           THORESON, George         176         3.1           vonBRANDENFELS, Eric         148         16.1           WARD, John K.         168         5.3           WARD, Jonathan E.         160         8.3           WILDES, Gordon         173         3.9           WOOD, Micheal         134         21.8           Number of pilots as of 12/31/10:         53           Number of retirements in 2011:         3           Number of new pilots in 2011:         1	PETKE, Lyle	137	20.8
SCRAGG, John         181         1.5           SEMLER, Joseph         156         11.2           SEMLER, Stephen         174         3.6           SEYMOUR, Lawrence         177         2.5           SHAFFER, Daniel         116         26.5           SHAFFER, James         145         19.2           SHULER, Mark         154         13.8           SLIKER, William         166         5.5           SORIANO, Donald         122         25.1           THORESON, George         176         3.1           vonBRANDENFELS, Eric         148         16.1           WARD, John K.         168         5.3           WARD, Jonathan E.         160         8.3           WILDES, Gordon         173         3.9           WOOD, Micheal         134         21.8           Number of pilots as of 12/31/10:         53           Number of retirements in 2011:         3           Number of new pilots in 2011:         1	SANDERS, David	152	14.7
SEMLER, Joseph         156         11.2           SEMLER, Stephen         174         3.6           SEYMOUR, Lawrence         177         2.5           SHAFFER, Daniel         116         26.5           SHAFFER, James         145         19.2           SHULER, Mark         154         13.8           SLIKER, William         166         5.5           SORIANO, Donald         122         25.1           THORESON, George         176         3.1           vonBRANDENFELS, Eric         148         16.1           WARD, John K.         168         5.3           WARD, Jonathan E.         160         8.3           WILDES, Gordon         173         3.9           WOOD, Micheal         134         21.8           Number of pilots as of 12/31/10:         53           Number of retirements in 2011:         3           Number of new pilots in 2011:         1	SCOGGINS, John	161	6.9
SEMLER, Stephen         174         3.6           SEYMOUR, Lawrence         177         2.5           SHAFFER, Daniel         116         26.5           SHAFFER, James         145         19.2           SHULER, Mark         154         13.8           SLIKER, William         166         5.5           SORIANO, Donald         122         25.1           THORESON, George         176         3.1           vonBRANDENFELS, Eric         148         16.1           WARD, John K.         168         5.3           WARD, Jonathan E.         160         8.3           WILDES, Gordon         173         3.9           WOOD, Micheal         134         21.8           Number of pilots as of 12/31/10:         53           Number of retirements in 2011:         3           Number of new pilots in 2011:         1	SCRAGG, John	181	1.5
SEYMOUR, Lawrence         177         2.5           SHAFFER, Daniel         116         26.5           SHAFFER, James         145         19.2           SHULER, Mark         154         13.8           SLIKER, William         166         5.5           SORIANO, Donald         122         25.1           THORESON, George         176         3.1           vonBRANDENFELS, Eric         148         16.1           WARD, John K.         168         5.3           WARD, Jonathan E.         160         8.3           WILDES, Gordon         173         3.9           WOOD, Micheal         134         21.8           Number of pilots as of 12/31/10:         53           Number of retirements in 2011:         3           Number of new pilots in 2011:         1	SEMLER, Joseph	156	11.2
SHAFFER, Daniel       116       26.5         SHAFFER, James       145       19.2         SHULER, Mark       154       13.8         SLIKER, William       166       5.5         SORIANO, Donald       122       25.1         THORESON, George       176       3.1         vonBRANDENFELS, Eric       148       16.1         WARD, John K.       168       5.3         WARD, Jonathan E.       160       8.3         WILDES, Gordon       173       3.9         WOOD, Micheal       134       21.8         Number of pilots as of 12/31/10:       53         Number of retirements in 2011:       3         Number of new pilots in 2011:       1	SEMLER, Stephen	174	3.6
SHAFFER, James       145       19.2         SHULER, Mark       154       13.8         SLIKER, William       166       5.5         SORIANO, Donald       122       25.1         THORESON, George       176       3.1         vonBRANDENFELS, Eric       148       16.1         WARD, John K.       168       5.3         WARD, Jonathan E.       160       8.3         WILDES, Gordon       173       3.9         WOOD, Micheal       134       21.8         Number of pilots as of 12/31/10:       53         Number of retirements in 2011:       3         Number of new pilots in 2011:       1	SEYMOUR, Lawrence	177	2.5
SHULER, Mark       154       13.8         SLIKER, William       166       5.5         SORIANO, Donald       122       25.1         THORESON, George       176       3.1         vonBRANDENFELS, Eric       148       16.1         WARD, John K.       168       5.3         WARD, Jonathan E.       160       8.3         WILDES, Gordon       173       3.9         WOOD, Micheal       134       21.8         Number of pilots as of 12/31/10:       53         Number of retirements in 2011:       3         Number of new pilots in 2011:       1	SHAFFER, Daniel	116	26.5
SLIKER, William         166         5.5           SORIANO, Donald         122         25.1           THORESON, George         176         3.1           vonBRANDENFELS, Eric         148         16.1           WARD, John K.         168         5.3           WARD, Jonathan E.         160         8.3           WILDES, Gordon         173         3.9           WOOD, Micheal         134         21.8           Number of pilots as of 12/31/10:         53           Number of retirements in 2011:         3           Number of new pilots in 2011:         1	SHAFFER, James	145	19.2
SORIANO, Donald         122         25.1           THORESON, George         176         3.1           vonBRANDENFELS, Eric         148         16.1           WARD, John K.         168         5.3           WARD, Jonathan E.         160         8.3           WILDES, Gordon         173         3.9           WOOD, Micheal         134         21.8           Number of pilots as of 12/31/10:         53           Number of retirements in 2011:         3           Number of new pilots in 2011:         1	SHULER, Mark	154	13.8
THORESON, George       176       3.1         vonBRANDENFELS, Eric       148       16.1         WARD, John K.       168       5.3         WARD, Jonathan E.       160       8.3         WILDES, Gordon       173       3.9         WOOD, Micheal       134       21.8         Number of pilots as of 12/31/10:       53         Number of retirements in 2011:       3         Number of new pilots in 2011:       1	SLIKER, William	166	5.5
vonBRANDENFELS, Eric       148       16.1         WARD, John K.       168       5.3         WARD, Jonathan E.       160       8.3         WILDES, Gordon       173       3.9         WOOD, Micheal       134       21.8         Number of pilots as of 12/31/10:       53         Number of retirements in 2011:       3         Number of new pilots in 2011:       1	SORIANO, Donald	122	25.1
WARD, John K.       168       5.3         WARD, Jonathan E.       160       8.3         WILDES, Gordon       173       3.9         WOOD, Micheal       134       21.8         Number of pilots as of 12/31/10:       53         Number of retirements in 2011:       3         Number of new pilots in 2011:       1	THORESON, George	176	3.1
WARD, Jonathan E.       160       8.3         WILDES, Gordon       173       3.9         WOOD, Micheal       134       21.8         Number of pilots as of 12/31/10:       53         Number of retirements in 2011:       3         Number of new pilots in 2011:       1	vonBRANDENFELS, Eric	148	16.1
WILDES, Gordon       173       3.9         WOOD, Micheal       134       21.8         Number of pilots as of 12/31/10:       53         Number of retirements in 2011:       3         Number of new pilots in 2011:       1	WARD, John K.	168	5.3
WOOD, Micheal13421.8Number of pilots as of 12/31/10:53Number of retirements in 2011:3Number of new pilots in 2011:1	WARD, Jonathan E.	160	8.3
Number of pilots as of 12/31/10: 53  Number of retirements in 2011: 3  Number of new pilots in 2011: 1	WILDES, Gordon	173	3.9
Number of new pilots in 2011: 3  Number of new pilots in 2011: 1	WOOD, Micheal	134	21.8
Number of new pilots in 2011: 1	Number of pilots as of 2	53	
Transaction production	Number of retirement	ts in 2011:	3
Number of pilots as of 12/31/11: 51	Number of new pilot	s in 2011:	1
	Number of pilots as of 2	12/31/11:	51

at 12/31/11 or retirement

GRAYS HARBOR DISTR	at 12/31/11 <b>Years</b>				
PILOT	Lic#	Licensed			
D'Angelo, Robert	15	18.8			
Cooke, Stephen	16	6.5			
No changes to pilot roster in 2011					

The Board issues licenses to pilots after qualifying for and passing a written examination, simulator evaluation, and successfully completing a training program established by the Board. Licenses are renewed annually after passing a physical examination and paying a license fee.

## 4 TOTAL PILOTAGE ASSIGNMENTS BY DISTRICT

## Charts of Piloting Activity in Washington State

PUGET SOUND DISTRICT 2001 – 2011
Pilot Assignments, Vessel Moves, Number of Pilots

PUGET SOUND DISTRICT 2008 – 2011 Vessel Moves by Type

PUGET SOUND DISTRICT 2009 – 2011 Number of Vessel Moves by Month and Year

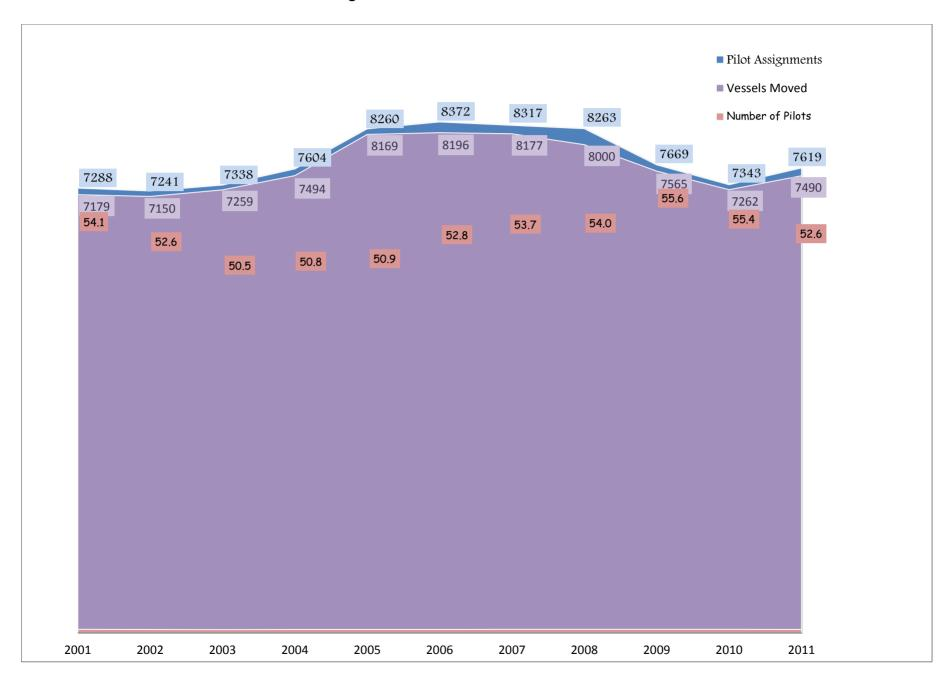
PUGET SOUND DISTRICT 2001 – 2011 Number of Vessel Moves

PUGET SOUND DISTRICT 2002 – 2011
Annual Piloting Assignments and Licensed Pilot Roster

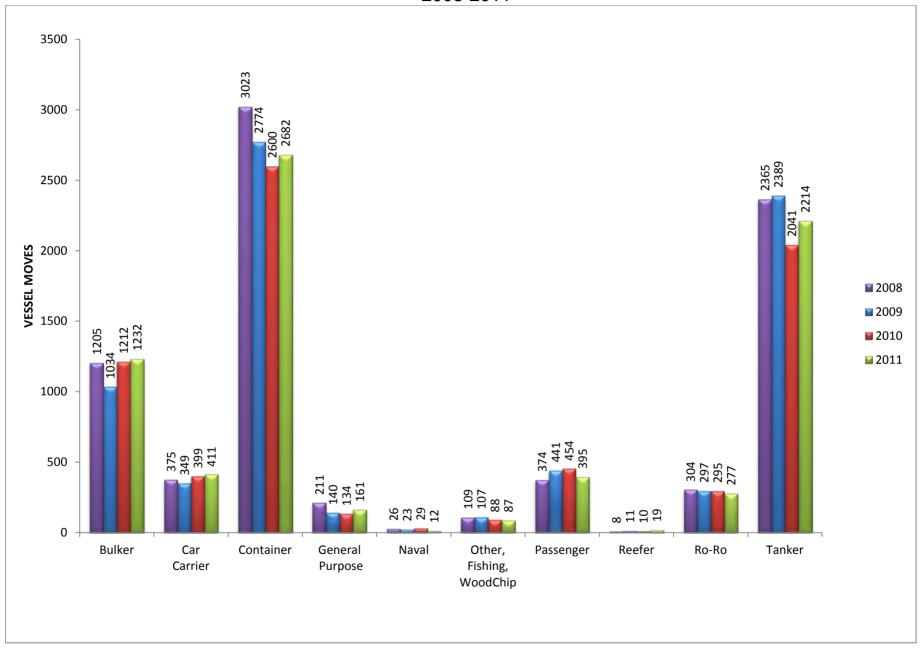
GRAYS HARBOR DISTRICT 2005 – 2011 Vessel Moves

GRAYS HARBOR DISTRICT 2005 – 2011 Gross Tonnage Moved

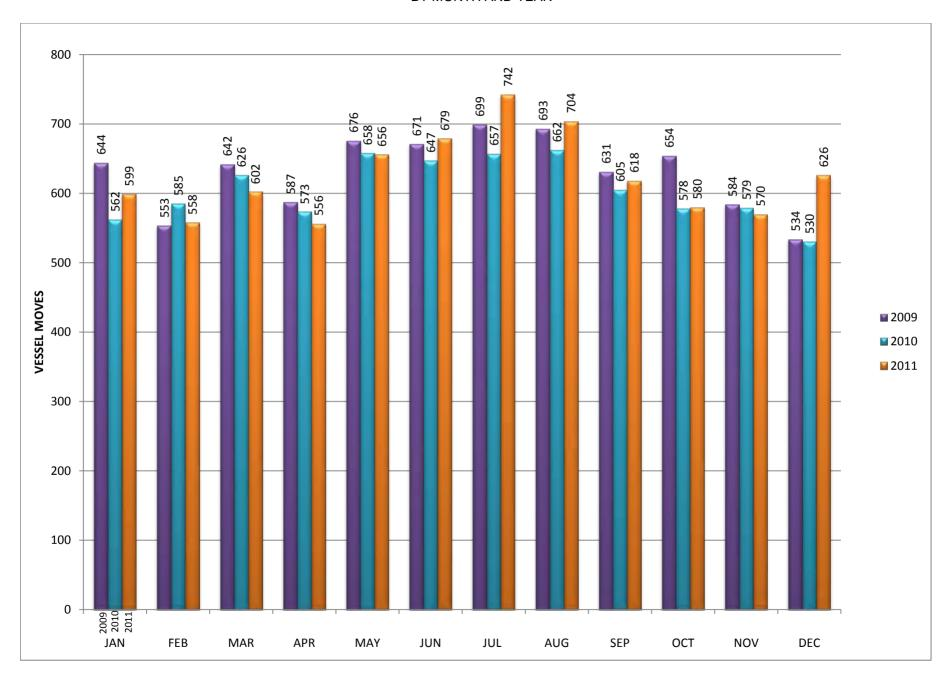
# PUGET SOUND DISTRICT 2001 - 2011 Pilot Assignments, Vessel Moves, Number of Pilots



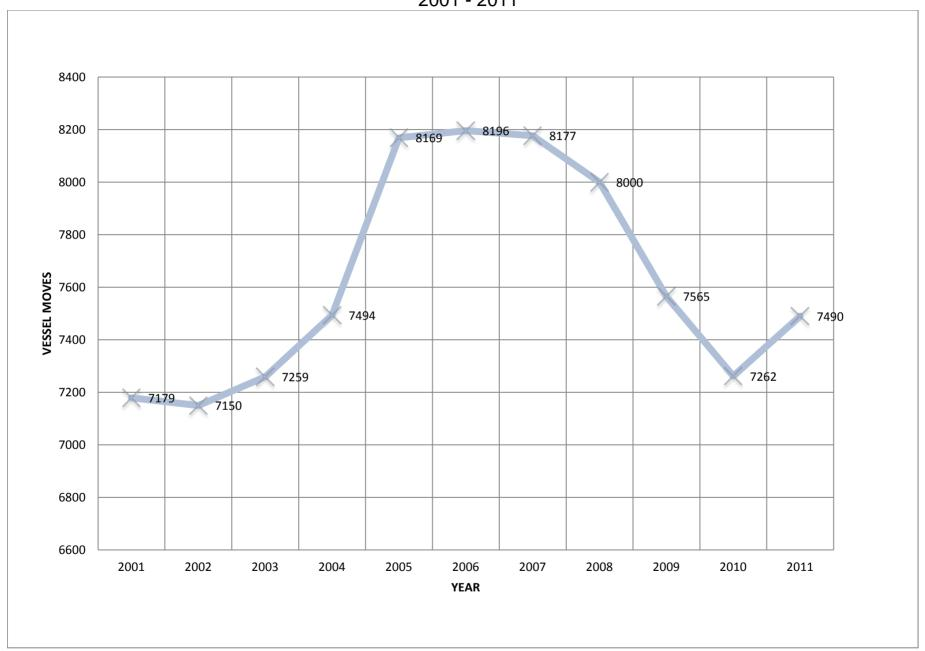
## PUGET SOUND DISTRICT VESSEL MOVES BY TYPE 2008-2011



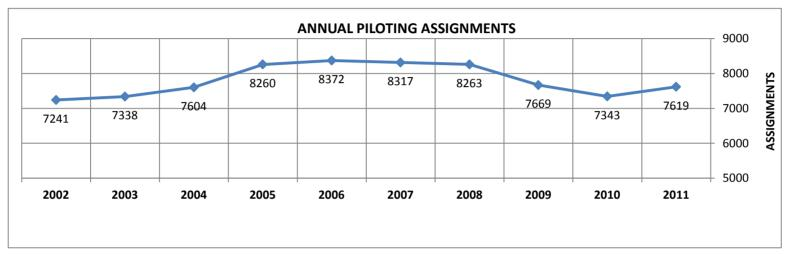
## PUGET SOUND DISTRICT NUMBER OF VESSEL MOVES BY MONTH AND YEAR

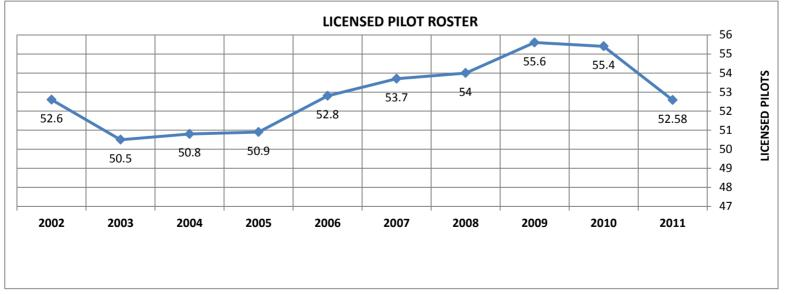


## PUGET SOUND DISTRICT NUMBER OF VESSEL MOVES 2001 - 2011

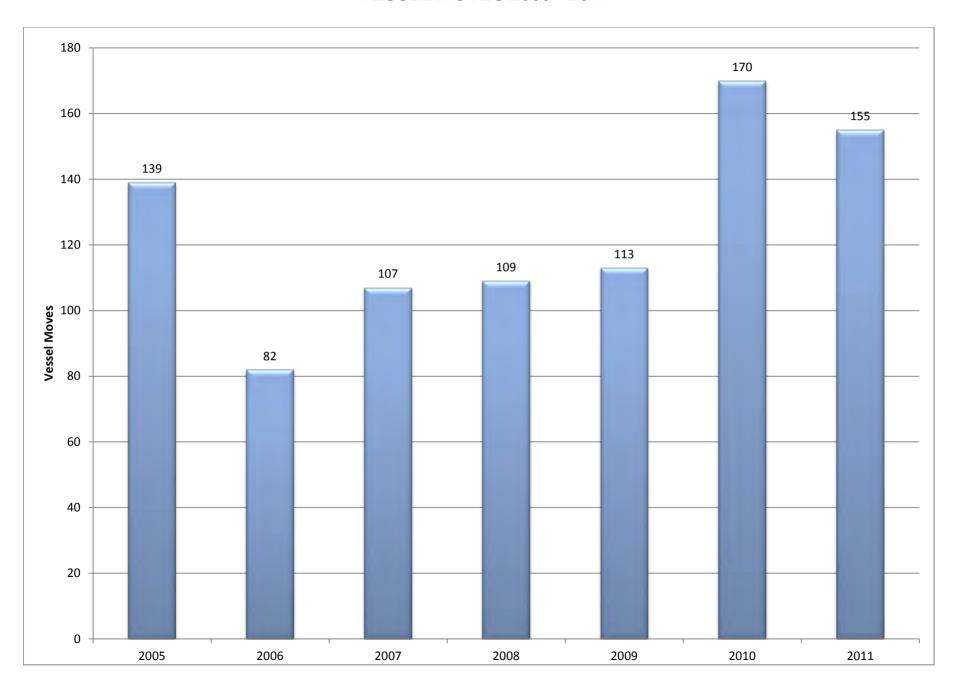


# PUGET SOUND DISTRICT 2002 - 2011 Annual Piloting Assignments and Licensed Pilot Roster

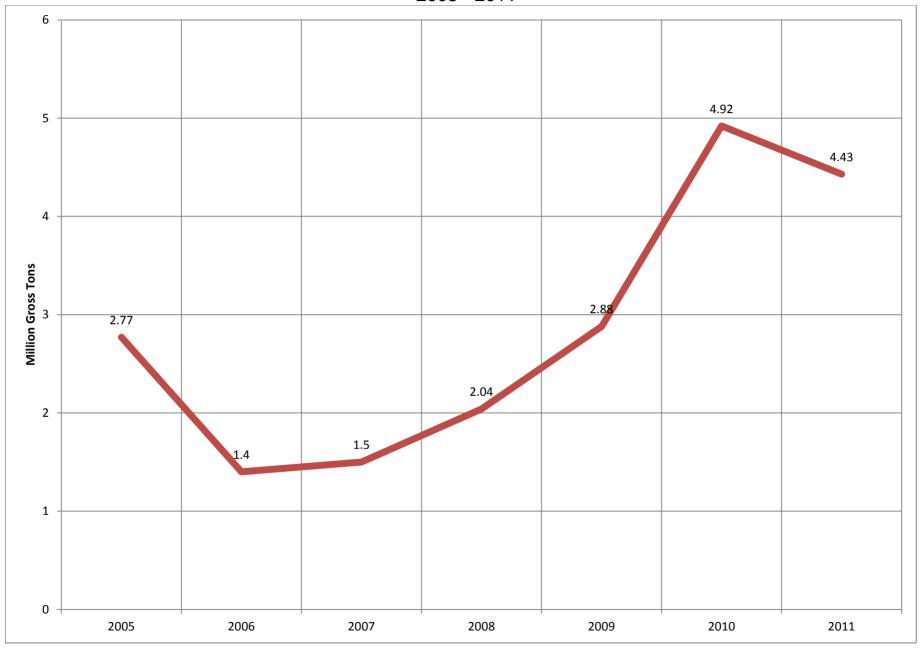




## GRAYS HARBOR DISTRICT VESSEL MOVES 2005 - 2011



## GRAYS HARBOR DISTRICT GROSS TONNAGE MOVED 2005 - 2011



# 5 ANNUAL EARNINGS OF INDIVIDUAL PILOTS AND TRAINEE STIPENDS EARNED

## **PUGET SOUND PILOTAGE DISTRICT**

		2011 Total		vg. Per Pilot (52.6 Full- time)
Tariff Generated Pilotage Revenue	\$	30,735,833	\$	584,331
Operating Expenses of Puget Sound Pilots		(8,490,386)		(161,414)
Retirement Payments to Retired Puget Sound Pilots (Note 1)		(2,610,203)		(49,624)
Earnings after Deduction of Organization Expenses & Payments	\$ 19,635,244		\$	373,294
Allocation of Pooled Revenue	\$	18,028,508	\$	342,747
Individual Business Expense (Note 2)		651,548		12,387
Transportation Allowances and Reimbursements		955,188		18,159
Distributed to Pilots	\$	19,635,244	\$	373,294

#### Notes:

- 1. Amounts necessary for payment of benefits under the Puget Sound Pilots Trust Contract of 1952, the Puget Sound Pilots Retirement Agreement of 1978 and the Amended Retirement Program of Puget Sound Pilots are deducted and paid to the designated beneficiaries prior to distribution of income.
- 2. Individual Business Expense includes the provision paid for medical and disability insurance, state license fee, annual physical exam, Anacortes subsistence and lodging, and business communication costs.

#### Remarks:

Not shown above is "extra compensation as a separate category" per RCW 88.16.035. The expenses and payments reported above do not include additional deferred compensation programs or retirement benefits, if any, provided by the pilot organization.

#### TRAINEE STIPENDS EARNED

During all or part of the year there were seven pilot trainees working on their respective training programs Not all were eligible to take the stipend every month during the twelve month period. The collective amount earned during 2011 totaled \$201,953.

Pilot trainees may choose whether to take a stipend during their training program. As a condition of receiving such stipend, agreement is made to forego any other full- or part-time employment which then prevents full participation in the training program. If the additional stipulations found in WAC 363-116-078(10) are met each calendar month, the stipend is paid at \$6,000\$ per month. The stipend is funded through a training surcharge in the tariff.

# 5 ANNUAL EARNINGS OF INDIVIDUAL PILOTS AND TRAINEE STIPENDS EARNED (cont'd)

## **GRAYS HARBOR PILOTAGE DISTRICT**

	2011 Total	Per Pilot
Tariff Generated Pilotage Revenue	\$ 840,043	420,022
Other Pilot Services Department Revenue	1,647	824
Transfer funds to Puget Sound Pilots Association for payments to Grays Harbor Pilot Retirees with service credit prior to 2001 (Note 3)	(42,005)	(21,003)
Operating Expenses - Port of Grays Harbor Pilot Services Department	(284,755)	(142,378)
Loss absorbed by Port of Grays Harbor (Note 4)	135,629	67,815
Total Earnings	\$ 650,559	\$ 325,280
	 _	_
Pilot Wages	\$ 510,888	255,444
Employer Provided Benefits	126,391	63,196
Pilot Business Expenses paid by Port of Grays Harbor	20,116	10,058
Travel Allowance and Reimbursements	20,641	10,321
Distributed to Pilots	\$ 608,554	\$ 304,277
(Compensation)		

#### Notes:

- 3. As part of an agreement with the Commission, Puget Sound Pilots distributes retirement benefits to the retirees of the Grays Harbor Bar Pilots. The cost is offset in part by a 2001 Puget Sound District tariff increase and the pension charge per assignment included in the Grays Harbor tariff. The Port transfers those funds to the Puget Sound Pilots to distribute to Grays Harbor pilot retirees with service credit prior to 2001.
- 4. Port of Grays Harbor absorbs any loss from the piloting division of their operations.

#### Remarks:

Employer Provided Benefits includes health, life and disability insurance, federal and state taxes, and retirement funding paid by the employer. Pilot Business Expenses includes state license fee, training and business communication costs.

## 6 ANNUAL EXPENSES OF PILOTAGE DISTRICTS

PUGET SOUND PILOTAGE DISTRICT		<u>2011</u>		<u>2010</u>
TOTAL TARIFF GENERATED REVENUE	\$	30,735,833	\$	29,028,422
SUMMARIZED EXPENSES	=		=	
Seattle Office Operating Expenses	\$	5,526,479	\$	3,351,250
Port Angeles Station Operating Expenses	,	615,787	7	628,229
Pilot Boat Operating Expenses		2,238,381		2,325,281
Payments to Retired Pilots/Widows - Puget Sound District		2,610,203		2,289,646
Payments to Retired Pilots/Widows - Grays Harbor District (Note 5)		109,739		113,068
PUGET SOUND DISTRICT - TOTAL EXPENSES	\$	11,100,589	\$	8,707,474
SEATTLE OFFICE OPERATING EXPENSES				
Attorney fees	\$	8,396	\$	21,240
Comp day expense	•	290,385	•	•
Computer maintenance		203,750		181,837
Computer programming		5,531		3,479
Conferences		2,946		3,882
Consulting services		149,231		69,040
CPA fees		76,440		65,004
Depreciation		233,620		265,844
Drug testing		5,434		6,647
Dues		138,425		152,180
Education		-		2,997
Employee benefits		243,396		254,333
Employee salaries		750,043		674,207
Equipment leases		1,496		1,394
Insurance		194,355		213,638
Interest		21,381		37,632
License fees - pilots		346,138		
Lobbyist		109,159		114,761
Medical insurance - pilots		1,455,769		
Office maintenance & repair		8,633		4,979
Office supplies		41,388		32,628
Pilot training		220,644		235,953
Political contributions		2,200		46,600
Printing & publications		33,258		20,545
Rent & parking		145,097		146,333
Taxes on payroll		51,968		52,483
Taxes, other		1,500		1,424
Taxes on revenue		586,721		529,174
Travel, entertainment, promotion		146,462		172,659
Telephone & communications		41,713		40,357
Uncollectable accounts receiveable		11,000		
SEATTLE TOTAL	\$	5,526,479	\$	3,351,250

## 6 ANNUAL EXPENSES OF PILOTAGE DISTRICTS (cont'd)

## **PUGET SOUND PILOTAGE DISTRICT** (cont'd)

		<u>2011</u>	<u>2010</u>
PORT ANGELES STATION OPERATING EXPE	<u>NSES</u>		
Depreciation	\$	86,767	\$ 92,446
Food		85,270	91,519
Insurance		14,664	19,468
Interest		7,473	17,845
Lodging - Port Angeles		12,001	
Maintenance and repairs		96,027	69,836
Rent, tideland lease		3,681	3,629
Reposition pilots		242,870	258,681
Supplies		27,878	31,949
Taxes on property		11,581	11,277
Telephone & communications		8,462	13,520
Utilities		19,113	18,059
PORT ANGELES TOTAL	\$	615,787	\$ 628,229
PILOT BOAT OPERATING EXPENSES			
Depreciation	\$	285,834	\$ 325,676
Employee benefits		203,067	180,376
Employee salaries		795,317	805,656
Fuel of "Juan de Fuca"		209,130	126,031
Fuel of "Puget Sound"		222,646	203,966
Insurance		128,222	120,711
Interest		11,977	28,569
Maintenance & operation of "Juan de Fuca"		69,844	326,520
Maintenance & operation of "Puget Sound"		241,516	129,246
Taxes on payroll		64,666	69,756
Taxes on property		6,162	8,774
PILOT BOAT TOTAL	\$	2,238,381	\$ 2,325,281

#### Note (previous page):

<sup>5.</sup> Funds derived from the application of the Grays Harbor Pilotage District tariff (Pension Charge), for the purposes of offsetting a proportionate share of pension expenses, are remitted to Puget Soud Pilots for payment to retirees of the Grays Harbor Pilotage District. Puget Siound Pilots reports the revenue and expenses in their annual audited Financial Statements.

## 6 ANNUAL EXPENSES OF PILOTAGE DISTRICTS (cont'd)

## PUGET SOUND PILOTAGE DISTRICT (cont'd)

## **SCHEDULE OF EMPLOYEES**

<u>Employee</u>	<u>Position</u>
M. Acheson	Deckhand / Engineer
M. Arkins	AR Clerk
T. Burnell	Dispatcher/Clerk
J. Clark	Relief Deckhand/Engineer
A. Dreyer	Boat Operator
M. Gregson	Deckhand/Engineer
C. Harthorne	Accountant/Dispatcher/Clerk
K. Houston	Dispatcher/Clerk
M. Juskevich	Deckhand/Engineer
P. Moore	Accountant/Dispatcher/Clerk
T. Nicholson	Boat Operator
J. Rushton	Deckhand/Engineer
R. Shelton	Maintenance/Utility
D. Shideler	Lead Boat Operator
W. Tabler	Executive Director/General Counsel
B. Valentine	Dispatcher/Clerk
R. Welch	Boat Operator

Duty Arrangements: Office staff - 8 or 10 hour days, boatmen - 12 hour days.

## 6 ANNUAL EXPENSES OF PILOTAGE DISTRICTS (cont'd)

## **GRAYS HARBOR PILOTAGE DISTRICT**

## **PERSONNEL EMPLOYED**

Captain R. D'Angelo	Full-time Pilot
Captain S. Cooke	Full-time Pilot

		<u>2011</u>	<u>2010</u>
Tariff Generated Pilotage Revenue	\$	840,043	\$ 917,423
Other Pilot Services Department Revenue		1,647	1,500
TOTAL REVENUE	\$	841,690	\$ 918,923
GRAYS HARBOR DISTRICT EXPENSES			
Advertising	\$	39	\$ 110
Benefits		126,391	112,533
Boarding/deboarding services		158,782	148,547
Depreciation		24,746	22,506
Dues & license fees		12,625	12,000
Engineering services			
Insurance		1,957	2,117
Legal services		1,222	589
Miscellaneous other expenses		991	1,135
Pension contribution to PSP for GH Retirees		42,005	40,670
Port administrative services		58,476	40,556
Port of Grays Harbor Pilot Services Reserve Fund			17,927
Repair/maintenance		65,207	20,411
Supplies		1,458	855
Taxes		14,062	15,241
Telephone		2,261	1,792
Training		5,050	175
Travel		20,641	21,049
Wages		510,888	460,710
GRAYS HARBOR DISTRICT TOTAL EXPENSES	\$ <u> </u>	1,046,801	\$ 918,923

## 7 PILOTAGE TARIFFS

## PUGET SOUND PILOTAGE DISTRICT

Effective 0001 hours July 1, 2010 through 2400 hours December 31, 2011.

**CLASSIFICATION RATE** 

Ship length overall (LOA)

Charges:

Per LOA rate schedule in this section.

Boarding charge: \$48.00

Per each boarding/deboarding at the Port Angeles pilot station.

Harbor shift - Live ship (Seattle Port) LOA Zone I Harbor shift - Live ship (other than Seattle Port) LOA Zone I

Harbor shift - Dead ship Double LOA Zone I Double LOA Zone Towing charge - Dead ship:

LOA of tug + LOA of tow + beam of tow

Any tow exceeding seven hours, two pilots are mandatory. Harbor shifts shall constitute and be limited to those services in moving vessels from dock to dock, from anchorage to dock, from dock to anchorage, or from anchorage to anchorage in the same port after all other applicable tariff charges for pilotage services have been recognized as payable.

Compass Adjustment	\$349.00
Radio Direction Finder Calibration	\$349.00
Launching Vessels	\$524.00
Trial Trips, 6 hours or less (minimum \$954.00)	\$164.00 per hour
Trial Trips, over 6 hours (two pilots)	\$328.00 per hour
Shilshole Bay – Salmon Bay	\$205.00
Salmon Bay – Lake Union	\$159.00
Lake Union – Lake Washington (plus LOA zone from Webster Point)	\$205.00
Cancellation Charge	LOA Zone I
Cancellation Charge – Port Angeles:	LOA Zone II
(When a pilot is ordered and vessel proceeds to a port outside the Puget Sound pilotage district without stopping for a pilot or when a pilot order is canceled less	

than twelve hours prior to the original ETA.)

#### Waterway and Bridge Charges:

Ships up to 90' beam:

A charge of \$258.00 shall be in addition to bridge charges for any vessel movements both inbound and outbound required to transit south of Spokane Street in Seattle, south of Eleventh Street in any of the Tacoma waterways, in Port Gamble, or in the Snohomish River. Any vessel movements required to transit through bridges shall have an additional charge of \$123.00 per bridge.

Ships 90' beam and/or over.

A charge of \$350.00 shall be in addition to bridge charges for any vessel movements both inbound and outbound required to transit south of Spokane Street in Seattle and south of Eleventh Street in any of the Tacoma waterways. Any vessel movements required to transit through bridges shall have an additional charge of \$244.00 per bridge.

(The above charges shall not apply to transit of vessels from Shilshole Bay to the limits of Lake Washington.)

Two or three pilots required:

In a case where two or three pilots are employed for a single vessel waterway or bridge transit, the second and/or third pilot charge shall include the bridge and waterway charge in addition to the harbor shift rate.

#### **Docking Delay After Anchoring:**

Applicable harbor shift rate to apply, plus \$266.00 per hour standby. No charge if delay is 60 minutes or less. If the delay is more than 60 minutes, charge is \$266.00 for every hour or fraction thereof.

#### Sailing Delay:

No charge if delay is 60 minutes or less. If the delay is more than 60 minutes, charge is \$266.00 for every hour or fraction thereof. The assessment of the standby charge shall not exceed a period of twelve hours in any twenty-four-hour period.

#### Slowdown:

When a vessel chooses not to maintain its normal speed capabilities for reasons determined by the vessel and not the pilot, and when the difference in arrival time is one hour, or greater, from the predicted arrival time had the vessel maintained its normal speed capabilities, a charge of \$266.00 per hour, and each fraction thereof, will be assessed for the resultant difference in arrival time.

#### **Delayed Arrival – Port Angeles:**

When a pilot is ordered for an arriving inbound vessel at Port Angeles and the vessel does not arrive within two hours of its ETA, or its ETA is amended less than six hours prior to the original ETA, a charge of \$266.00 for each hour delay, or fraction thereof, shall be assessed in addition to all other appropriate charges.

When a pilot is ordered for an arriving inbound vessel at Port Angeles and the ETA is delayed to six hours or more beyond the original ETA, a cancellation charge shall be assessed, in addition to all other appropriate charges, if the ETA was not amended at least twelve hours prior to the original ETA.

#### **Tonnage Charges:**

0 to 20,000 gross tons:

Additional charge to LOA zone mileage of \$0.0082 a gross ton for all gross tonnage up to 20,000 gross tons.

20,000 to 50,000 gross tons:

Additional charge to LOA zone mileage of \$0.0846 a gross ton for all gross tonnage in excess of 20,000 gross tons up to 50,000 gross tons.

50,000 gross tons and up:

In excess of 50,000 gross tons, the charge shall be \$0.1012 per gross ton.

For vessels where a certificate of international gross tonnage is required, the appropriate international gross tonnage shall apply.

#### **Transportation to Vessels on Puget Sound:**

March Point or Anacortes	\$195.00
Bangor	190.00
Bellingham	225.00
Bremerton	167.50
Cherry Point	260.00
Dupont	120.00
Edmonds	42.50
Everett	72.50
Ferndale	247.50
Manchester	162.50
Mukilteo	65.00
Olympia	155.00
Point Wells	42.50
Port Gamble	230.00
Port Townsend (Indian Island)	277.50
Seattle	18.75
Tacoma	87.50

- (a) Intraharbor transportation for the Port Angeles port area: Transportation between Port Angeles pilot station and Port Angeles harbor docks \$15.00.
  - (b) Interport shifts: Transportation paid to and from both points.
- (c) Intraharbor shifts: Transportation to be paid both ways. If intraharbor shift is canceled on or before scheduled reporting time, transportation paid one way only.
- (d) Cancellation: Transportation both ways unless notice of cancellation is received prior to scheduled reporting time in which case transportation need only be paid one way.
- (e) Any new facilities or other seldom used terminals, not covered above, shall be based on mileage x \$2.00 per mile.

#### **Delinquent Payment Charge:**

1 1/2% per month after 30 days from first billing.

#### **Nonuse of Pilots:**

Ships taking and discharging pilots without using their services through all Puget Sound and adjacent inland waters shall pay full pilotage charges on the LOA zone mileage basis from Port Angeles to destination, from place of departure to Port Angeles, or for entire distance between two ports on Puget Sound and adjacent inland waters.

#### **British Columbia Direct Transit Charge:**

In the event that a pilot consents to board or deboard a vessel at a British Columbia port, which consent shall not unreasonably be withheld, the following additional charges shall apply in addition to the normal LOA, tonnage and other charges provided in this tariff that apply to the portion of the transit in U.S. waters:

Direct Transit Charge Sailing Delay Charge. Shall be levied for each hour or fraction thereof that the vessel departure is delayed beyond its scheduled departure from a British Columbia port, provided that no charge will be levied for delays of one hour or less and further provided that the charge shall not exceed a period of 12 hours in any 24 hour period.	\$2,107.00 \$283.00 per hour
Slow Down Charge. Shall be levied for each hour or fraction thereof that a vessel's arrival at a U.S. or BC port is delayed when a vessel chooses not to maintain its normal safe speed capabilities for reasons determined by the vessel and not the pilot, and when the difference in arrival time is one hour, or greater from the arrival time had the vessel maintained its normal safe speed capabilities.	\$283.00 per hour
<b>Cancellation Charge.</b> Shall be levied when a pilot arrives at a vessel for departure from a British Columbia port and the job is canceled. The charge is in addition to the applicable direct transit charge, standby, transportation and expenses.	\$525.00
<b>Transportation Charge Vancouver Area.</b> Vessels departing or arriving at ports in the Vancouver-Victoria-New Westminster Range of British Columbia.	\$499.00
<b>Transportation Charge Outports.</b> Vessels departing or arriving at British Columbia ports other than those in the Vancouver-Victoria-New Westminster Range.	\$630.00

## **Training Surcharge:**

A surcharge of \$10.00 for each pilot trainee then receiving a stipend pursuant to the training program provided in WAC <u>363-116-078</u> shall be added to each pilotage assignment. On January 1, 2011 the surcharge was increased to \$15.00 for each pilot trainee then receiving a stipend.

#### **LOA Rate Schedule:**

The following rate schedule is based upon distances furnished by National Oceanic and Atmospheric Administration, computed to the nearest half-mile and includes retirement fund contributions.

LOA	ZONE	ZONE	ZONE	ZONE	ZONE	ZONE
	I	II	III	IV	V	VI
(Length Overall)	Intra Harbor	0-30 Miles	31-50 Miles	51-75 Miles	76-100 Miles	101 Miles & Over
UP to 449	255	396	675	1,006	1,354	1,757
450 - 459	266	403	679	1,021	1,376	1,766
460 - 469	268	407	690	1,038	1,395	1,774
470 - 479	277	419	698	1,059	1,399	1,777
480 - 489	285	426	701	1,078	1,408	1,785
490 - 499	289	432	712	1,098	1,424	1,794
500 - 509	304	440	722	1,110	1,436	1,805
510 - 519	306	448	729	1,127	1,451	1,812
520 - 529	310	464	740	1,132	1,464	1,826
530 - 539	319	470	749	1,145	1,487	1,847
540 - 549	324	476	766	1,157	1,510	1,864
550 - 559	331	492	771	1,174	1,522	1,882
560 - 569	343	512	786	1,185	1,536	1,899
570 - 579	350	516	789	1,190	1,552	1,912
580 - 589	365	524	808	1,199	1,561	1,931
590 - 599	382	536	813	1,205	1,584	1,954
600 - 609	396	552	824	1,209	1,604	1,963
610 - 619	418	557	838	1,214	1,619	1,981
620 - 629	434	564	846	1,229	1,638	2,004

630 - 639	454	574	855	1,232	1,652	2,021
640 - 649	472	587	864	1,234	1,666	2,036
650 - 659	505	597	880	1,244	1,686	2,057
660 - 669	515	605	887	1,251	1,705	2,073
670 - 679	534	620	896	1,274	1,724	2,086
680 - 689	541	630	908	1,284	1,739	2,106
690 - 699	557	640	922	1,307	1,757	2,150
700 - 719	582	661	939	1,324	1,791	2,174
720 - 739	616	679	963	1,342	1,826	2,210
740 - 759	640	712	982	1,354	1,864	2,250
760 - 779	665	734	1,006	1,376	1,899	2,279
780 - 799	698	767	1,021	1,395	1,931	2,320
800 - 819	726	789	1,041	1,402	1,963	2,355
820 - 839	749	818	1,065	1,424	2,004	2,382
840 - 859	781	851	1,086	1,441	2,034	2,423
860 - 879	810	880	1,105	1,478	2,073	2,458
880 - 899	838	905	1,127	1,512	2,106	2,494
900 - 919	863	935	1,146	1,551	2,150	2,528
920 - 939	890	963	1,174	1,584	2,172	2,563
940 - 959	922	988	1,191	1,619	2,210	2,594
960 - 979	943	1,017	1,212	1,652	2,250	2,633
980 - 999	974	1,041	1,233	1,686	2,279	2,667
1000 - 1019	1,034	1,108	1,288	1,776	2,387	2,782
1020 - 1039	1,062	1,141	1,328	1,826	2,459	2,863
1040 - 1059	1,002	1,141	1,367	1,882	2,439	2,863
1040 - 1039						
	1,127	1,210	1,407	1,938	2,608	3,035
1080 - 1099	1,161	1,244	1,448	1,994	2,684	3,127
1100 - 1119	1,194	1,282	1,492	2,056	2,765	3,221
1120 - 1139	1,231	1,323	1,538	2,116	2,848	3,317
1140 - 1159	1,266	1,360	1,582	2,179	2,934	3,418
1160 - 1179	1,304	1,399	1,632	2,245	3,021	3,518
1180 - 1199	1,344	1,442	1,679	2,312	3,113	3,625
1200 - 1219	1,385	1,485	1,728	2,382	3,206	3,732
1220 - 1239	1,424	1,530	1,779	2,453	3,300	3,844
1240 - 1259	1,467	1,575	1,831	2,526	3,400	3,958
1260 - 1279	1,510	1,621	1,887	2,602	3,503	4,077
1280 - 1299	1,555	1,671	1,945	2,680	3,605	4,200
1300 - 1319	1,603	1,718	2,001	2,759	3,714	4,324
1320 - 1339	1,651	1,771	2,063	2,842	3,824	4,455
1340 - 1359	1,698	1,824	2,124	2,926	3,939	4,589
1360 - 1379	1,750	1,877	2,187	3,016	4,055	4,724
1380 - 1399	1,801	1,933	2,254	3,104	4,178	4,868
1400 - 1419	1,856	1,992	2,319	3,196	4,302	5,013
1420 - 1439	1,911	2,052	2,389	3,293	4,433	5,163
1440 - 1459	1,970	2,114	2,462	3,391	4,565	5,317
1460 - 1479	2,025	2,175	2,534	3,492	4,702	5,474
1480 - 1499	2,087	2,240	2,609	3,596	4,841	5,639
1500 Over	2,150	2,308	2,686	3,706	4,985	5,807

## 7 PILOTAGE TARIFFS (cont'd)

## **GRAYS HARBOR PILOTAGE DISTRICT**

Effective 0001 hours August 1, 2010, through 2400 hours December 31, 2011.

CLASSIFICATION RATE

Charges for piloting of vessels in the inland waters and tributaries of Grays Harbor shall consist of the following:

#### **Draft and Tonnage Charges:**

Each vessel shall be charged according to its draft and tonnage for each vessel movement inbound to the Grays Harbor pilotage district, and for each movement outbound from the district.

Draft \$100.12 per meter

٥r

\$30.51 per foot

Tonnage \$0.287 per net registered ton

Minimum Net Registered Tonnage \$1,004.00
Extra Vessel (in case of tow) \$562.00

Provided that, due to unique circumstances in the Grays Harbor pilotage district, vessels that call, and load or discharge cargo, at Port of Grays Harbor Terminal No. 2 shall be charged \$5,562.00 per movement for each vessel movement inbound to the district for vessels that go directly to Terminal No. 2, or that go to anchor and then go directly to Terminal No. 2, or because Terminal No. 2 is not available upon arrival that go to layberth at Terminal No. 4 (without loading or discharging cargo) and then go directly to Terminal No. 2, and for each vessel movement outbound from the district from Terminal No. 2, and that this charge shall be in lieu of only the draft and tonnage charges listed above.

#### **Boarding Charge:**

Per each boarding/deboarding from a boat or helicopter	\$1,030.00
--	------------

#### **Harbor Shifts:**

For each shift from dock to dock, dock to anchorage, anchorage to dock, or	\$699.00
anchorage to anchorage	

Delays per hour	\$164.00
Cancellation charge (pilot only)	\$274.00
Cancellation charge (boat or helicopter only)	\$822.00

#### **Pension Charge:**

Charge per pilotage assignment, including cancellations \$271.00

#### **Travel Allowance:**

Transportation charge per assignment \$100.00

Pilot when traveling to an outlying port to join a vessel or returning through an outlying port from a vessel which has been piloted to sea shall be paid \$931.00 for each day or fraction thereof, and the travel expense incurred.

#### **Bridge Transit:**

Charge for each bridge transited	\$301.00
Additional surcharge for each bridge transited for vessels in excess of 27.5	\$833.00
meters in beam	

#### Miscellaneous

The balance of amounts due for pilotage rates not paid within 30 days of invoice will be assessed at 1 1/2% per month late charge.

## 8 INCIDENT REPORTS & MARINE SAFETY OCCURRENCES

## **PUGET SOUND PILOTAGE DISTRICT**

#### **INCIDENT REPORTS**

Four Incident Reports were filed in the Puget Sound Pilotage District this year.

DATE	VESSEL	PILOT	LOCATION	BOARD DECISION
2-Jan-2011	APL Vietnam	Hurt	Seattle, Pier 5	Incident with injury, no pilot error
16-Apr-2011	Maui	Marmol	Seattle, Berth 18-4	Incident with damage, no pilot error
26-Aug-2011	Jag Lalit	Sliker / Anacker	Ferndale, Cherry Point, South dock	Incident with damage, no pilot error
4-Oct-2011	Lily Oldendorff	Wildes	Tacoma, Hylebos Waterway	Incident with damage, possible pilot error

## **GRAYS HARBOR PILOTAGE DISTRICT**

#### **INCIDENT REPORTS**

One Transfer Incident Investigation was filed in the Grays Harbor Pilotage District.

DATE	VESSEL	PILOT	LOCATION	BOARD DECISION
22 Feb 2011	Prabhu Jivesh	Cooke	Grays Harbor, Buoy #4	Incident with damage,
22-Feb-2011			Bar Harbor	no pilot error

## **PUGET SOUND AND GRAYS HARBOR DISTRICTS**

#### **MARINE SAFETY OCCURRENCES**

Forty-six MSO reports in the Puget Sound District: Thirty-six vessel equipment malfunctions or failures, one of which was classified as a near-miss; one maneuver to avoid gillnets; two avoidance maneuvers taken due to inability to contact the needed party; two reports of observance of existing damage or issue on another vessel; one report due to USCG issue; two reports of tug malfunction; and two reports of dangerous activity of small vessels, both of which were classified as a near-miss.

One MSO report in the Grays Harbor District, an equipment malfunction causing loss of propulsion. This occurrence was classified as a near-miss.

A state licensed pilot involved in a near-miss occurrence shall complete the board required Pilot's Report of Marine Safety Occurrence form and file it with the board as soon as possible. A near-miss occurrence is where a pilot successfully takes action of a non-routine nature to avoid a collision with another vessel, structure or aid to navigation, to avoid a grounding of the vessel or to avoid causing damages to the environment. A report of Marine Safety Occurrence may be voluntarily submitted on an out-of-the-ordinary occurrence or concern for navigational safety that is encountered or observed during the course of piloting a vessel.

## 9 PETITIONS FOR VESSEL EXEMPTION

## **PUGET SOUND DISTRICT**

**During some or all of the months of 2011**, the following foreign flag vessels were granted an exemption from the requirement to have a licensed pilot on board while operating exclusively in the waters of the Puget Sound Pilotage District and lower British Columbia.

10-01         CIELO MARE         106 FT         247 GT         Angulo / Laws         Marshall Islands         1/10-1/11           10-02         BLUE STAR         144 FT         430 GT         Harrison / Thornburn         Cayman Islands         3/10-2/11           10-03         SLOJO         151 FT         495 GT         Herregods         Cayman Islands         3/10-2/11           10-05         SWEET HOPE         65 FT         73 GT         Morgan-Harris         United Kingdom         4/10-4/11           10-07         C1         96 FT         190 GT         Daw         Cayman Islands         5/10-4/11           10-10         LAST MANGO         55 FT         53 GT         Lee         Great Britain         7/10-7/11           10-11         SHEAR FANTASEA         113 FT         221 GT         Nolander         Marshall Islands         5/10-5/11           10-12         CRESCENDO         112 FT         208 GT         Lane         Marshall Islands         11/10-11/11           10-14         MEA CULPA         130 FT         302 GT         Hein         Cayman Islands         7/10-7/11           10-17         PELAGIAL         71 FT         76 GT         Carter         Marshall Islands         6/10-6/11           10			LENGTH	GROSS	APPROVED			
10-02         BLUE STAR         144 FT         430 GT         Harrison / Thornburn         Cayman Islands         3/10-2/11           10-03         SLOJO         151 FT         495 GT         Herregods         Cayman Islands         3/10-2/11           10-05         SWEET HOPE         65 FT         73 GT         Morgan-Harris         United Kingdom         4/10-4/11           10-07         C1         96 FT         190 GT         Daw         Cayman Islands         5/10-4/11           10-10         LAST MANGO         55 FT         53 GT         Lee         Great Britain         7/10-7/11           10-11         SHEAR FANTASEA         113 FT         221 GT         Nolander         Marshall Islands         5/10-5/11           10-12         CRESCENDO         112 FT         208 GT         Lane         Marshall Islands         11/10-11/11           10-14         MEA CULPA         130 FT         302 GT         Hein         Cayman Islands         7/10-7/11           10-17         PELAGIAL         71 FT         76 GT         Carter         Marshall Islands         6/10-6/11           10-23         DIONE SKY         149 FT         499 GT         Harrison         Cayman Islands         10/10-1/11           10-25 <th><u>Cert#</u></th> <th>VESSEL NAME</th> <th></th> <th></th> <th>·</th> <th></th> <th></th> <th>ON DATES</th>	<u>Cert#</u>	VESSEL NAME			·			ON DATES
10-03         SLOJO         151 FT         495 GT         Herregods         Cayman Islands         3/10-2/11           10-05         SWEET HOPE         65 FT         73 GT         Morgan-Harris         United Kingdom         4/10-4/11           10-07         C1         96 FT         190 GT         Daw         Cayman Islands         5/10-4/11           10-10         LAST MANGO         55 FT         53 GT         Lee         Great Britain         7/10-7/11           10-11         SHEAR FANTASEA         113 FT         221 GT         Nolander         Marshall Islands         5/10-5/11           10-12         CRESCENDO         112 FT         208 GT         Lane         Marshall Islands         11/10-11/11           10-14         MEA CULPA         130 FT         302 GT         Hein         Cayman Islands         7/10-7/11           10-17         PELAGIAL         71 FT         76 GT         Carter         Marshall Islands         6/10-6/11           10-23         DIONE SKY         149 FT         499 GT         Harrison         Cayman Islands         10/10-1/11           10-25         PEPPER XIII         112 FT         208 GT         Sheer / Catania         Cayman Islands         3/11-3/12           11-02								
10-05         SWEET HOPE         65 FT         73 GT         Morgan-Harris         United Kingdom         4/10-4/11           10-07         C1         96 FT         190 GT         Daw         Cayman Islands         5/10-4/11           10-10         LAST MANGO         55 FT         53 GT         Lee         Great Britain         7/10-7/11           10-11         SHEAR FANTASEA         113 FT         221 GT         Nolander         Marshall Islands         5/10-5/11           10-12         CRESCENDO         112 FT         208 GT         Lane         Marshall Islands         11/10-11/11           10-14         MEA CULPA         130 FT         302 GT         Hein         Cayman Islands         7/10-7/11           10-17         PELAGIAL         71 FT         76 GT         Carter         Marshall Islands         6/10-6/11           10-23         DIONE SKY         149 FT         499 GT         Harrison         Cayman Islands         10/10-1/11           10-25         PEPPER XIII         112 FT         208 GT         Sheer / Catania         Cayman Islands         12/10-3/11           11-01         WABI-SABI         164 FT         492 GT         Judges         Cayman Islands         3/11-3/12           11-02					·			
10-07         C1         96 FT         190 GT         Daw         Cayman Islands         5/10-4/11           10-10         LAST MANGO         55 FT         53 GT         Lee         Great Britain         7/10-7/11           10-11         SHEAR FANTASEA         113 FT         221 GT         Nolander         Marshall Islands         5/10-5/11           10-12         CRESCENDO         112 FT         208 GT         Lane         Marshall Islands         11/10-11/11           10-14         MEA CULPA         130 FT         302 GT         Hein         Cayman Islands         7/10-7/11           10-17         PELAGIAL         71 FT         76 GT         Carter         Marshall Islands         6/10-6/11           10-23         DIONE SKY         149 FT         499 GT         Harrison         Cayman Islands         10/10-1/11           10-25         PEPPER XIII         112 FT         208 GT         Sheer / Catania         Cayman Islands         12/10-3/11           11-01         WABI-SABI         164 FT         492 GT         Judges         Cayman Islands         3/11-3/12           11-02         VICTORIA CLIPPER         127 FT         431 GT         Various         Netherlands Antilles         5/10-4/11           11						<u> </u>		
10-10         LAST MANGO         55 FT         53 GT         Lee         Great Britain         7/10-7/11           10-11         SHEAR FANTASEA         113 FT         221 GT         Nolander         Marshall Islands         5/10-5/11           10-12         CRESCENDO         112 FT         208 GT         Lane         Marshall Islands         11/10-11/11           10-14         MEA CULPA         130 FT         302 GT         Hein         Cayman Islands         7/10-7/11           10-17         PELAGIAL         71 FT         76 GT         Carter         Marshall Islands         6/10-6/11           10-23         DIONE SKY         149 FT         499 GT         Harrison         Cayman Islands         10/10-1/11           10-25         PEPPER XIII         112 FT         208 GT         Sheer / Catania         Cayman Islands         12/10-3/11           11-01         WABI-SABI         164 FT         492 GT         Judges         Cayman Islands         3/11-3/12           11-02         VICTORIA CLIPPER         127 FT         431 GT         Various         Netherlands Antilles         5/10-4/11           11-03         VICTORIA CLIPPER IV         131 FT         478 GT         Various         Bahamas         5/11-4/12					Morgan-Harris		4/10-4/11	
10-11         SHEAR FANTASEA         113 FT         221 GT         Nolander         Marshall Islands         5/10-5/11           10-12         CRESCENDO         112 FT         208 GT         Lane         Marshall Islands         11/10-11/11           10-14         MEA CULPA         130 FT         302 GT         Hein         Cayman Islands         7/10-7/11           10-17         PELAGIAL         71 FT         76 GT         Carter         Marshall Islands         6/10-6/11           10-23         DIONE SKY         149 FT         499 GT         Harrison         Cayman Islands         10/10-1/11           10-25         PEPPER XIII         112 FT         208 GT         Sheer / Catania         Cayman Islands         12/10-3/11           11-01         WABI-SABI         164 FT         492 GT         Judges         Cayman Islands         3/11-3/12           11-02         VICTORIA CLIPPER         127 FT         431 GT         Various         Netherlands Antilles         5/10-4/11           11-03         VICTORIA CLIPPER IV         131 FT         478 GT         Various         Bahamas         5/11-4/12	10-07				Daw	Cayman Islands	5/10-4/11	
10-12         CRESCENDO         112 FT         208 GT         Lane         Marshall Islands         11/10-11/11           10-14         MEA CULPA         130 FT         302 GT         Hein         Cayman Islands         7/10-7/11           10-17         PELAGIAL         71 FT         76 GT         Carter         Marshall Islands         6/10-6/11           10-23         DIONE SKY         149 FT         499 GT         Harrison         Cayman Islands         10/10-1/11           10-25         PEPPER XIII         112 FT         208 GT         Sheer / Catania         Cayman Islands         12/10-3/11           11-01         WABI-SABI         164 FT         492 GT         Judges         Cayman Islands         3/11-3/12           11-02         VICTORIA CLIPPER         127 FT         431 GT         Various         Netherlands Antilles         5/10-4/11           11-03         VICTORIA CLIPPER IV         131 FT         478 GT         Various         Bahamas         5/11-4/12	10-10	LAST MANGO	55 FT		Lee		7/10-7/11	
10-14         MEA CULPA         130 FT         302 GT         Hein         Cayman Islands         7/10-7/11           10-17         PELAGIAL         71 FT         76 GT         Carter         Marshall Islands         6/10-6/11           10-23         DIONE SKY         149 FT         499 GT         Harrison         Cayman Islands         10/10-1/11           10-25         PEPPER XIII         112 FT         208 GT         Sheer / Catania         Cayman Islands         12/10-3/11           11-01         WABI-SABI         164 FT         492 GT         Judges         Cayman Islands         3/11-3/12           11-02         VICTORIA CLIPPER         127 FT         431 GT         Various         Netherlands Antilles         5/10-4/11           11-03         VICTORIA CLIPPER IV         131 FT         478 GT         Various         Bahamas         5/11-4/12		SHEAR FANTASEA	113 FT	221 GT	Nolander	Marshall Islands	5/10-5/11	
10-17         PELAGIAL         71 FT         76 GT         Carter         Marshall Islands         6/10-6/11           10-23         DIONE SKY         149 FT         499 GT         Harrison         Cayman Islands         10/10-1/11           10-25         PEPPER XIII         112 FT         208 GT         Sheer / Catania         Cayman Islands         12/10-3/11           11-01         WABI-SABI         164 FT         492 GT         Judges         Cayman Islands         3/11-3/12           11-02         VICTORIA CLIPPER         127 FT         431 GT         Various         Netherlands Antilles         5/10-4/11           11-03         VICTORIA CLIPPER IV         131 FT         478 GT         Various         Bahamas         5/11-4/12	10-12	CRESCENDO	112 FT	208 GT	Lane	Marshall Islands	11/10-11/11	
10-23         DIONE SKY         149 FT         499 GT         Harrison         Cayman Islands         10/10-1/11           10-25         PEPPER XIII         112 FT         208 GT         Sheer / Catania         Cayman Islands         12/10-3/11           11-01         WABI-SABI         164 FT         492 GT         Judges         Cayman Islands         3/11-3/12           11-02         VICTORIA CLIPPER         127 FT         431 GT         Various         Netherlands Antilles         5/10-4/11           11-03         VICTORIA CLIPPER IV         131 FT         478 GT         Various         Bahamas         5/11-4/12	10-14	MEA CULPA	130 FT	302 GT	Hein	Cayman Islands	7/10-7/11	
10-25         PEPPER XIII         112 FT         208 GT         Sheer / Catania         Cayman Islands         12/10-3/11           11-01         WABI-SABI         164 FT         492 GT         Judges         Cayman Islands         3/11-3/12           11-02         VICTORIA CLIPPER         127 FT         431 GT         Various         Netherlands Antilles         5/10-4/11           11-03         VICTORIA CLIPPER IV         131 FT         478 GT         Various         Bahamas         5/11-4/12	10-17	PELAGIAL	71 FT	76 GT	Carter	Marshall Islands	6/10-6/11	
11-01WABI-SABI164 FT492 GTJudgesCayman Islands3/11-3/1211-02VICTORIA CLIPPER127 FT431 GTVariousNetherlands Antilles5/10-4/1111-03VICTORIA CLIPPER IV131 FT478 GTVariousBahamas5/11-4/12	10-23	DIONE SKY	149 FT	499 GT	Harrison	Cayman Islands	10/10-1/11	
11-02 VICTORIA CLIPPER 127 FT 431 GT Various Netherlands Antilles 5/10-4/11 11-03 VICTORIA CLIPPER IV 131 FT 478 GT Various Bahamas 5/11-4/12	10-25	PEPPER XIII	112 FT	208 GT	Sheer / Catania	Cayman Islands	12/10-3/11	
11-03 VICTORIA CLIPPER IV 131 FT 478 GT Various Bahamas 5/11-4/12	11-01	WABI-SABI	164 FT	492 GT	Judges	Cayman Islands	3/11-3/12	
	11-02	VICTORIA CLIPPER	127 FT	431 GT	Various	Netherlands Antilles	5/10-4/11	
11-04 TAMSEN 72 FT 463 GT Zamir Cayman Islands 6/11-9/11	11-03	VICTORIA CLIPPER IV	131 FT	478 GT	Various	Bahamas	5/11-4/12	
=======================================	11-04	TAMSEN	72 FT	463 GT	Zamir	Cayman Islands	6/11-9/11	
11-05 ROCHADE 156 FT 492 GT Martin Cayman Islands 6/11-6/12	11-05	ROCHADE	156 FT	492 GT	Martin	Cayman Islands	6/11-6/12	
11-06 GOLDEN BOY II 115 FT 236 GT Campbell Marshall Islands 4/10-4-11 5/11-5/12	11-06	GOLDEN BOY II	115 FT	236 GT	Campbell	Marshall Islands	4/10-4-11	5/11-5/12
11-07 VANGO 164 FT 490 GT Hagerman Cayman Islands 6/11-6/12	11-07	VANGO	164 FT	490 GT	Hagerman	Cayman Islands	6/11-6/12	
11-08 EVVIVA 164 FT 492 GT Trailer / Benge British Virgin Islands 6/11-6/12	11-08	EVVIVA	164 FT	492 GT	Trailer / Benge	British Virgin Islands	6/11-6/12	
11-09 ESTANCIA 112 FT 208 GT McDowell / Jones Cayman Islands 4/10-4/11 5/11-5/12	11-09	ESTANCIA	112 FT	208 GT	McDowell / Jones	Cayman Islands	4/10-4/11	5/11-5/12
11-10 ETHEREAL 190 FT 494 GT Barry Cayman Islands 6/11-6/12	11-10	ETHEREAL	190 FT	494 GT	Barry	Cayman Islands	6/11-6/12	
11-11 ALUMERCIA 124 FT 377 GT Mestrom Netherlands Antilles 6/11-6/12	11-11	ALUMERCIA	124 FT	377 GT	Mestrom	Netherlands Antilles	6/11-6/12	
11-12 ISLANDER 85 FT 155 GT Puijman Cayman Islands 7/11-7/12	11-12	ISLANDER	85 FT	155 GT	Puijman	Cayman Islands	7/11-7/12	
11-13 AFTER EIGHT 151 FT 498 GT Lindsay Isle of Man 1/11-4/11	11-13	AFTER EIGHT	151 FT	498 GT	Lindsay	Isle of Man	1/11-4/11	
11-14 ERICA XII 174 FT 279 GT Thirkettle Bermuda 8/11-10/11	11-14	ERICA XII	174 FT	279 GT	Thirkettle	Bermuda	8/11-10/11	
11-15 PACIFIC TIME 76 FT 114 GT Comber Australia 7/11-7/12	11-15	PACIFIC TIME	76 FT	114 GT	Comber	Australia	7/11-7/12	
11-16 MERIDIAN 161 FT 474 GT Galleymore Cayman Islands 6/11-6/12	11-16	MERIDIAN	161 FT	474 GT	Galleymore	Cayman Islands	6/11-6/12	
11-17 LATITUDE 146 FT 494 GT Higgo Cayman Islands 6/11-6/12	11-17	LATITUDE	146 FT	494 GT	Higgo	Cayman Islands	6/11-6/12	
11-18 ZENJI 183 FT 499 GT Quinlan Cayman Islands 7/11-7/12	11-18	ZENJI	183 FT	499 GT	Quinlan	Cayman Islands	7/11-7/12	
11-20 MARAMA 124 FT 456 GT Lloyd Cook Islands 11/11-11/12	11-20	MARAMA	124 FT	456 GT	Lloyd	Cook Islands	11/11-11/12	
11-21 INDIGO 105 FT 224 GT Hubbard Marshall Islands 10/11-1/12	11-21	INDIGO	105 FT	224 GT	Hubbard	Marshall Islands	10/11-1/12	
11-22 LEGACY 164 FT 492 GT Piesch Cayman Islands 12/11-3/12	11-22	LEGACY	164 FT	492 GT	Piesch	Cayman Islands	12/11-3/12	
11-24 SPELLBOUND 84 FT 82 GT Cregan Cayman Islands 12/11-3/12	11-24	SPELLBOUND	84 FT	82 GT	Cregan		12/11-3/12	
11-19 & 11-23 MONARCH 151 FT 499 GT Heys / Johnson Cayman Islands 7/11-10/11 12/11-12/12	11-19 & 11-23	MONARCH		499 GT			7/11-10/11	12/11-12/12

Certain foreign flag vessels may petition for a three-month or one-year exemption from pilotage requirements if the vessel meets the qualifications and remits payment as set forth in RCW 88.16 .070 and WAC 363.116.360.

# 10 PILOT EXAMINATIONS & TRAINING PROGRAMS

#### **PUGET SOUND PILOTAGE DISTRICT**

The last exam for entry into a pilot training program for the Puget Sound District was held in the fall of 2008. A waiting list of the top fourteen candidates was established from that exam and at December 31, 2011, has two remaining to be called into the program.

After successfully completing his program, the Board deemed one trainee qualified for issuance of a license, but delayed licensing until there is a need for another pilot in the Puget Sound District. A post-training program was developed for this situation and he will remain unlicensed until a pilot position becomes available.\*

## Status of Successful 2008 Exam Applicants as of 12/31/2011:

1.	Stephan Moreno (T-019)	Licensed (#178):	12/10/09
2.	John Scragg (T-020)	Licensed (#180):	07/08/10
3.	David Brusco (T-021)	Licensed (#179):	03/11/10
4.	James Caspers (T-022)	Training program ended:	09/29/10
5.	D. Scott Anacker (T-023)	Entered training program:	09/01/09
6.	Blair Bouma (T-024)	Licensed (#181):	07/28/11
7.	James Kearns (T-025)	Qualified, licensing delayed:	07/28/11*
8.	Michael Anthony (T-026)	Entered training program:	07/01/10
9.	Robert D'Angelo	Declined invitation; continue	s to pilot in GH District
10.	Fred Engstrom (T-027)	Entered training program:	06/01/11
11.	Warren Carley (T-028)	Entered training program:	12/01/11
12.	William Lowery (T-029)	Entered training program:	12/01/11
13.	Thomas Coryell		

## **GRAYS HARBOR PILOTAGE DISTRICT**

14. Daniel Brouillard

The last pilot exam for the Grays Harbor District was held in 1992. The waiting list for entry into a training program for this district has been exhausted.

It is anticipated that in 2012 the board will determine the date of the next examination for both the Grays Harbor and Puget Sound Districts to establish a waiting list for entry into training.

When the board determines the demand for pilots requires entry of an applicant into the training program, it shall issue a training license to that applicant, but under no circumstances may an applicant be issued a training license more than four years after taking the written entry examination. Chapter 88.16.090(4) RCW.