BEFORE THE WASHINGTON UTILITIES AND TRANSPORTATION COMMISSION

)

)

))

WASHINGTON UTILITIES AND TRANSPORTATION COMMISSION,

Complainant,

v.

PUGET SOUND ENERGY, INC.,

Respondent.

Dockets UE-121697 and UG-121705 (*Consolidated*)

Dockets UE-130137 and UG-130138 (*Consolidated*)

EXHIBIT NO.___(MPG-20)

TREASURY AND UTILITY BOND YIELDS

April 26, 2013

Puget Sound Energy, Inc.

Treasury and Utility Bond Yields

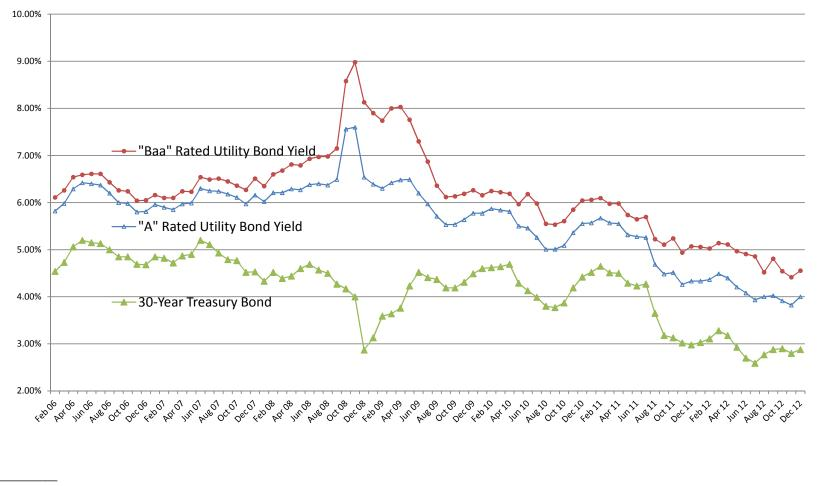
<u>Line</u>	Date	Treasury <u>Bond Yield¹</u> (1)	"A" Rated Utility <u>Bond Yield²</u> (2)	"Baa" Rated Utility <u>Bond Yield²</u> (3)
1	04/19/13	2.88%	3.96%	4.43%
2	04/12/13	2.92%	3.99%	4.47%
3	04/05/13	2.87%	3.93%	4.43%
4	03/28/13	3.10%	4.17%	4.68%
5	03/22/13	3.13%	4.18%	4.69%
6	03/15/13	3.22%	4.26%	4.77%
7	03/08/13	3.25%	4.27%	4.81%
8	03/01/13	3.06%	4.09%	4.63%
9	02/22/13	3.15%	4.18%	4.74%
10	02/15/13	3.18%	4.20%	4.76%
11	02/08/13	3.17%	4.19%	4.74%
12	02/01/13	3.21%	4.23%	4.79%
13	01/25/13	3.14%	4.17%	4.71%
14	Average	3.10%	4.14%	4.67%
15	Spread To Treasury		1.04%	1.57%

Sources:

¹ St. Louis Federal Reserve: Economic Research, http://research.stlouisfed.org. ²http://credittrends.moodys.com/.

Puget Sound Energy, Inc.

Trends in Bond Yields



Sources:

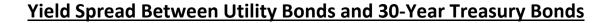
Schedule MPG-14 Page 2 of 3

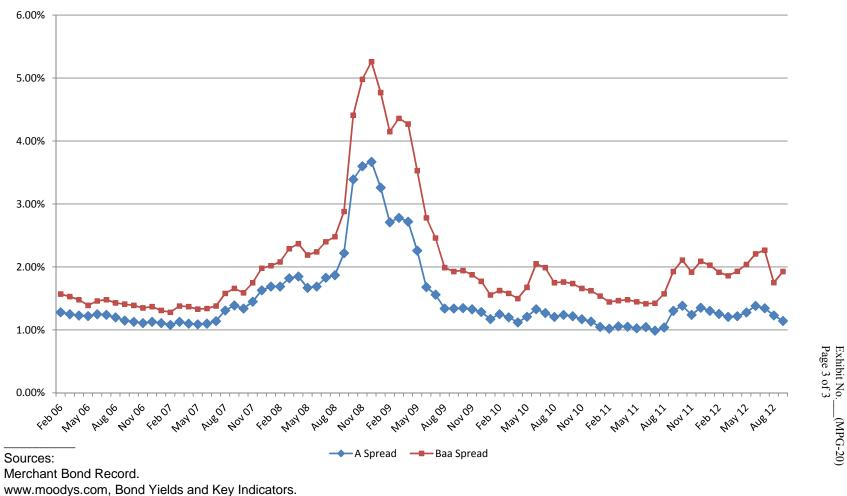
Merchant Bond Record.

www.moodys.com, Bond Yields and Key Indicators.

St. Louis Federal Reserve: Economic Research, http://research.stlouisfed.org/

Puget Sound Energy, Inc.





_(MPG-20)

St. Louis Federal Reserve: Economic Research, http://research.stlouisfed.org/