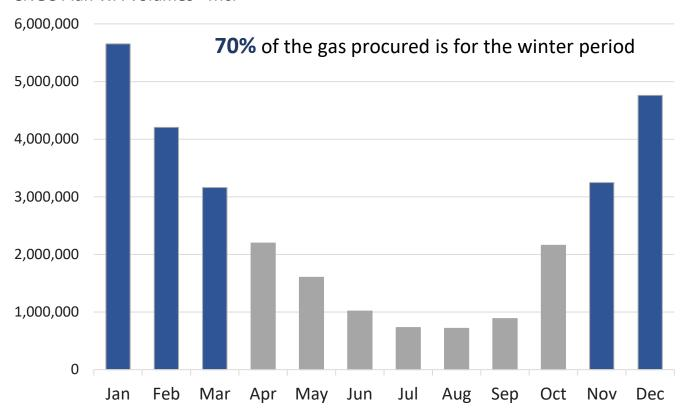


HEP

May 14, 2019

Winter Drives Load Profile

CNGC Plan WA Volumes - Mcf

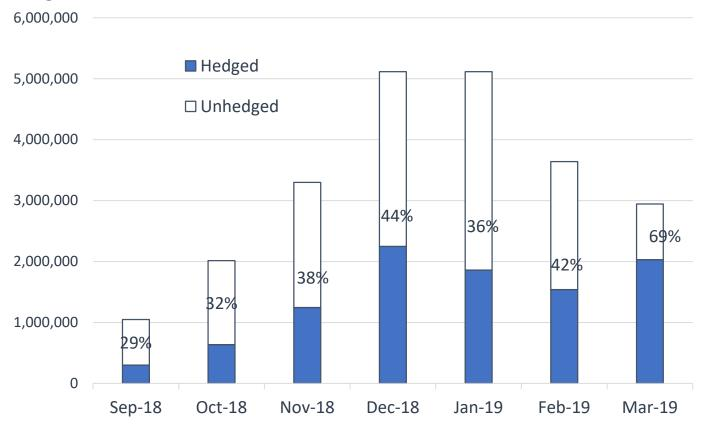






Hedged Percentages – Before Bidweek

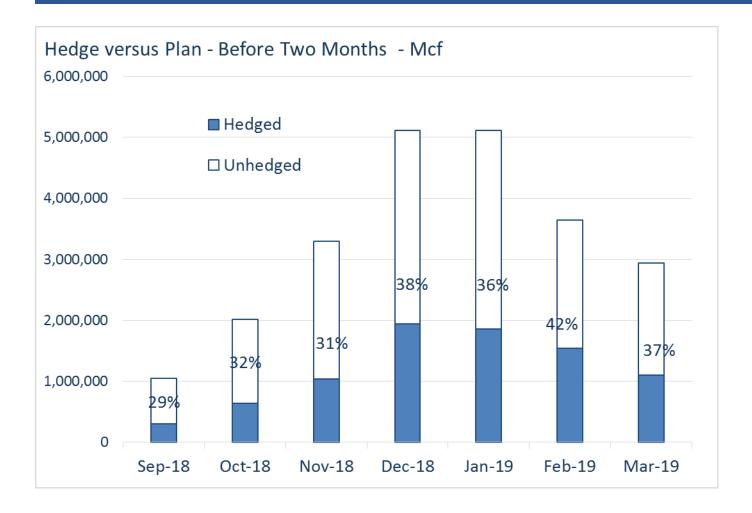
Hedge versus Plan - Before Bidweek - Mcf








Hedged Percentages – Before Two Months







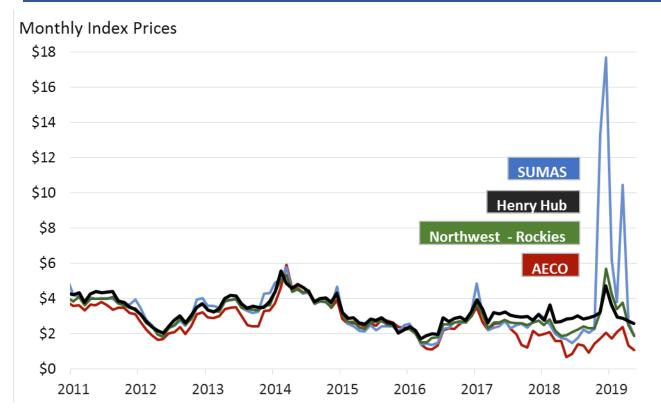
Hedged Percentages Results







Location Matters as Northwest prices break from NYMEX (Henry Hub, Louisiana)



• Hedge Results,

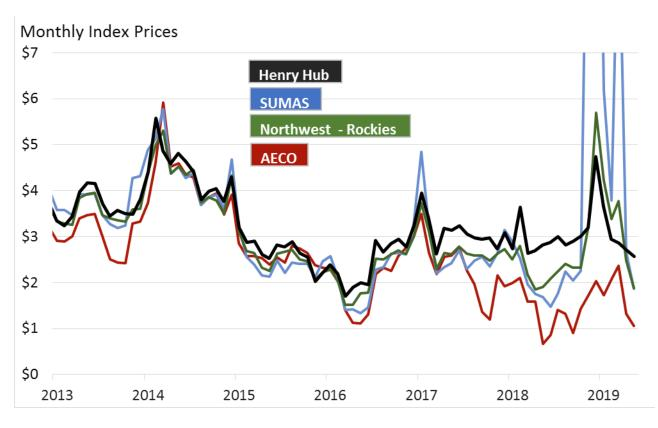
Next

- What has been hedge for the years.
- What can be hedged
- Preliminary HEP
- Preliminary –
 Monthly Guidance
- VAR Results





Location Matters as Northwest prices break from NYMEX (Henry Hub, Louisiana)



• Hedge Results,

Next

- What has been hedge for the years.
- What can be hedged
- Preliminary HEP
- Preliminary Monthly Guidance
- VAR Results

*Latest two Sumas prices are above the range of chart.

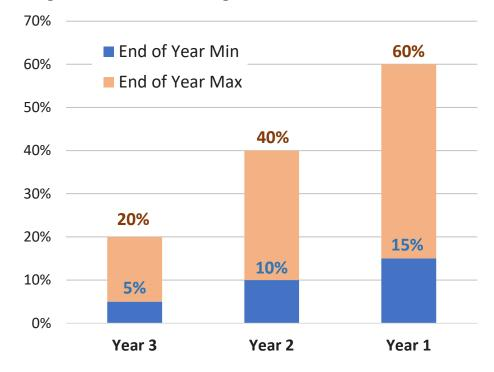




Plan Uses a Three Year Ladder

- Hedging is designed for three year forward ladder
- Hedge volume NOT rigid, flexibility is an element of risk responsiveness
- Annual Hedge Execution Plan (HEP) meeting with GSOC to set volume guidelines

Program Ladder- % Hedged







Questions and Discussion