EXHIBIT A

BEFORE THE WASHINGTON UTLITIES AND TRASPORTATION COMMISSION

NW NATURAL SUPPORTING MATERIALS

WASHINGTON CLIMATE COMMITMENT ACT ("CCA") COST RECOVERY MECHANISM

NWN WUTC Advice No. 23-14B

November 28, 2023

NW NATURAL

EXHIBIT A


Supporting Materials


WASHINGTON CLIMATE COMMITMENT ACT ("CCA") COST RECOVERY MECHANISM

NWN WUTC ADVICE NO. 23-14B

Description	Page
Climate Commitment Act Recovery Tariff	1
Summary of Allowance Allocations to Natural Gas Utilities for 2023-2026	2
Total Allocated Credits by Schedule	3
Monthly CCA Cost	4
2022-23 PGA Forecast	5
2023-24 PGA Forecast	6

Northwest Natural Gas Company Climate Commitment Act Recovery Tariff





[1] Volumes are TTM June 30, 2023

[2]2,000 per day on I42TF and Remaining on I42TI


Summary of Allowance Allocations to Natural Gas Utilities for 2023-2026

NGS Name	2023	2024	2025	2026
Avista Corporation	980,564	906,758	832,952	759,146
Cascade Natural Gas	1,660,397	1,535,421	1,410,445	1,285,469
City of Ellensburg	38,036	35,173	32,310	29,447
City of Enumclaw	21,147	19,556	17,964	16,372
NW Natural Gas	453,324	419,203	385,082	350,960
Puget Sound Energy	4,906,163	4,536,882	4,167,601	3,798,320




Contract Code	Expiry	Open Price*	High Price**	Low Price**	Close Price*	Settlement Price	Price Change	Open Interest	OI Change	Total Volume	EFRP Volume	Block Volume	
WBG	9/30/2023	2				52.5000	-0.5000	40	0	0	0	0	
WBG	10/31/2023					52.8300	-0.5000	50	0	0	0	0	
WBG	11/30/2023					53.1700	-0.5000	0	0	0	0	0	
WBG	12/31/2023					53.5000	-0.5000	2457	0	10	0	10	
WBG	3/31/2024					54.2300	-0.5000	0	0	0	0	0	
WBG	6/30/2024					54.9900	-0.5000	0	0	0	0	0	
WBG	9/30/2024					55.7500	-0.5000	0	0	0	0	0	
WBG	12/31/2024					56.5000	-0.5000	0	0	0	0	0	
WBG	3/31/2025					57.2700	-0.5000	0	0	0	0	0	
WBG	6/30/2025					58.0600	-0.5000	0	0 0		0	0	
WBG	9/30/2025					58.8700	-0.4900 0		0 0		0	0	
WBG	12/31/2025					59.6800	-0.4900	0	0	0	0	0	
WBG	12/31/2026					63.0300	-0.4900	0	0	0	0	0	
WBH	9/30/2023					52.5000	-0.5000	0	0	0	0	0	
WBH	10/31/2023				- -	52.8300	-0.5000	0	0	0	0	0	
WBH	11/30/2023					53.1700	-0.5000	0	0	0	0	0	
WBH	12/31/2023					53.5000	-0.5000	0	0	0	0	0	
WBH	3/31/2024					54.2300	-0.5000	0	0	0	0	0	
WBH	6/30/2024					54.9900	-0.5000	0	0	0	0	0	
WBH	9/30/2024					55.7500	-0.5000	0	0	0	0	0	
WBH	12/31/2024					56.5000	-0.5000	132	0	0	0	0	
WBH	3/31/2025					57.2700	-0.5000	0	0	0	0	0	
WBH	6/30/2025					58.0600	-0.5000	0	0	0	0	0	
WBH	9/30/2025					58.8700	-0.4900	0	0	0	0	0	
WBH	12/31/2025					59.6800	-0.4900	0	0	0	0	0	
WBH	12/31/2026					63.0300	-0.4900	0	0	0	0	0	

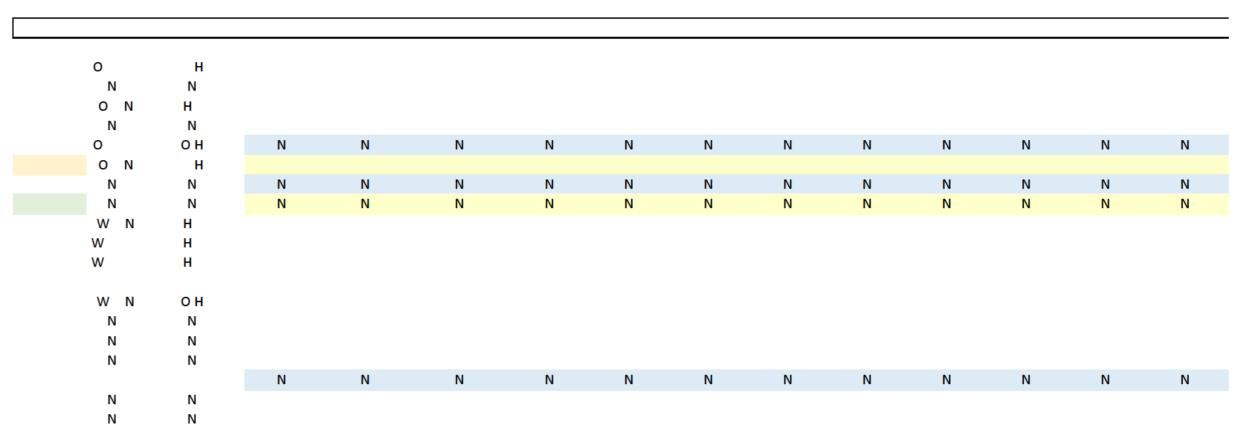
U					R C	
		V				
	00		L		w	
					W W	
					w	
				Ν	w	
				N N N	W W W	
				N	W	
				NH <mark>WRWO</mark>	N W R W CO	



				С	CA Average			
	Averge Monthly	(Cost Per	Cost per				
Rate Schedule	Usage (in therms)		Therm	Month				
1 - Residential	16	\$	0.49726	\$	7.96			
1 - Commercial	51	\$	0.49726	\$	25.36			
2 - Residential	58	\$	0.49726	\$	28.84			
3 - Industrial	1,218	\$	0.49726	\$	605.66			
3 - Commercial	249	\$	0.49726	\$	123.82			
27 - Commercial	23	\$	0.49726	\$	11.44			
41 - Commercial Firm Sales	3,712	\$	0.49726	\$	1,845.82			
41 - Industrial Firm Sales	4,578	\$	0.49726	\$	2,276.44			
41 - Commercial Interruptible Sales	0	\$	0.49726	\$	-			
41 - Industrial Interruptible Sales	0	\$	0.49726	\$	-			
41 - Commercial Firm Transportation	4,664	\$	0.49726	\$	2,319.21			
41 - Industrial Firm Transportation	0	\$	0.49726	\$	-			
42 - Commercial Firm Sales	17,264	\$	0.49726	\$	8,584.65			
42 - Industrial Firm Sales	19,128	\$	0.49726	\$	9,511.53			
42 - Commercial Firm Transportation	73,112	\$	0.49726	\$	36,355.46			
42 - Industrial Firm Transportation	68,813	\$	0.49726	\$	34,217.76			
42 - Commercial Interruptible Sales	39,178	\$	0.49726	\$	19,481.54			
42 - Industrial Interruptible Sales	18,328	\$	0.49726	\$	9,113.73			
42 - Commercial Interruptible Transportation	0	\$	0.49726	\$	-			
42 - Industrial Interruptible Transportation	65,068	\$	0.49726	\$	32,355.53			
Special Contract	207,212	\$	0.49726	\$	103,037.56			



UR RCHR

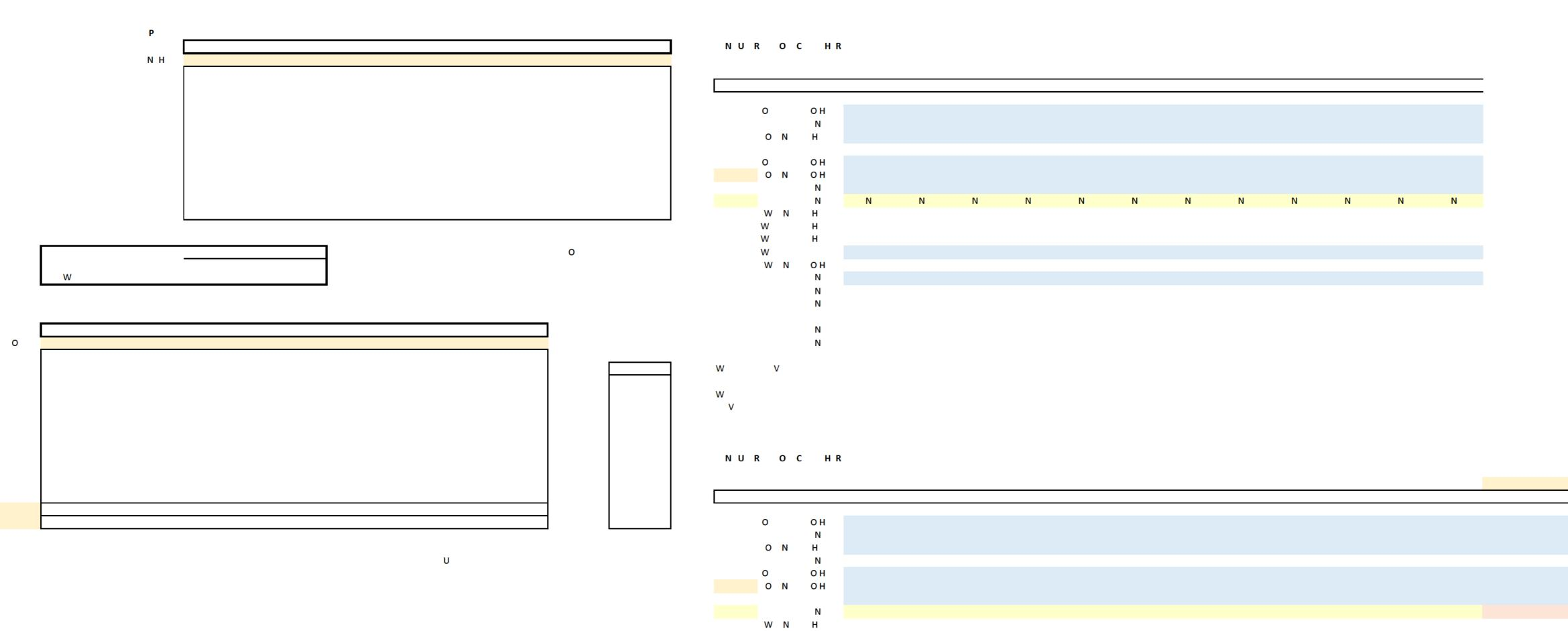


W V W V

V D Q Q DQ D D D

					-					1															
_					C				U					_			ι	,							U
0	V	U	W N	0	N V		N	V	V	C	יכ	V		D	Ν					N				-	_
																								H	4
0	V	U	W N			/		V	V		יכ			D	Ν					N					
0	V	U	W N	0	N V	1	Ν	V	V	C	יכ	V	0					0							
0	V	U	W N	0	N V	1	Ν	V	V	C	יכ	V	0					0						H	4
0	V	U	W N	0	N V	1	Ν	V	V	C	יכ	V	0					0							
0	V	U	W N	0	N V	1	Ν	V	V	C	יכ	V	N	U				ι	J						
																								- I	4
0	V	U	W N	0	N V	1	Ν	V	V	C	יכ	V	N	U				ι	J						
0	v	U	W N	0	N V	'	Ν	V	V	C	יכ	V	Ν	l	J		1	N	U					- I	4
0	v	U	W N				N	V	V	C	, c	V	Ν	l	J		1	N	U						
0	V			0			N	V			יכ		Ν		J			N	U						
0	v	U	w n	1 0	N V	'	N	v	V	C	, c	v		N	0		D	1	N	0	ON		U		4
0	v	U	W N			,		v			י כ				0	Ν				0			υ		1
0	v	U	w n			,		v			, ,				0		0		N		ON				
0	v		w n			,		v			י כ				0		0		N		ON				
	v							v			יכ				0										
0	v	U	W N	0		1	IN	v	V	, c		v		IN	0		D		N	0	ON		U		
•						,						.,			~					•	~				
0	V	U						V			2				0	Ν			N		ON		U		
0	V	U	WN			1	N	V			יכ				0	Ν		ſ	N		ON	N	U		
0	V		W N		DN D			W	D		V									N					
0	V	U	W M	1 0	DN D)		W	D		V	V								N				H	4
													D							N					
0	V	U	W N	0	DN D)		W	D		V	V	0					0							
0	V	U	W N	0	DN D)		W	D		۷	V	0					0						H	1
0	V	U	W N	0	DN D)		W	D		۷	V	0					0							
0	V	U	W N	0	N C)		W	D		۷	V	DU					ι	J						
0	V	U	W N	0	DN D)		W	D		۷	V	DU					ι	J					H	1
0	V	U	W N	0	DN D)		W	D		V	V I	N	U			1	N	U						
0	V	U	W	0	N C)		W	D		V	V	N		0	Ν		1	N	0	ON	Ν	U	H	4
0	v	U		0)		W	D		V	V				Ν				0			U		
0	V			0				w	D			V		I		Ν				0	ON				
-	-	_							-		-	~							-	_			-		
0	v	U	w n	0	N D)		W	D		v	v	N	I	0	Ν		r	N	0	ON	Ν	U		
-	•	-										-			-				•	-	0.1		Ŭ		

S



S

