<u>Winlock</u> Emergency Response Plan

TABLE OF CONTENTS

Winlock 2 How it will be served 3 Regular business hours 3 After hours 3 Floods 3 **PSE Staff** 3 Who work in Winlock 4 Live near Winlock 4 **Maps** 5 City Map 6 Gas Operations Map Key 7 Plat Map Key 8 Service Provider 9

Roles and	d Responsibilities	9
		-

USERS GUIDE

<u>Dispatch</u>

PSE Staff	4
Directions	5
City Map	6
Gas Operations Map Key	7
Plat Map Key	8
Roles and responsibility of Service Providers	9

First Responders

PSE Staff	4
Directions	5
City Map	6
Gas Operations Map Key	7
Plat Map Key	8
Roles and responsibility of Service Providers	9

<u>CFS</u>

PSE Staff	. 4
Directions	. 5
City Map	. 6
Gas Operations Map Key	. 7
Plat Map Key	. 8
Roles and responsibility of Service Providers	

Gas Control

PSE Staff	4
Directions	5
Сіту Мар	6
Gas Operations Map Key	7
Plat Map Key	8
Roles and responsibility of Service Providers	9

Emergency Response Plan Winlock

How Winlock will be served

Regular business hours:

During regular business hours we will utilize employees who are working in Winlock. This could include Gas First Response, SC&P, or Pilchuck personnel.

After Hours:

Puget Sound Energy has identified those gas employees that live in close proximity to Winlock. Dispatch will first contact the GFR staff that live near Winlock. If that fails, Dispatch will move the closest GFR personnel to the problem per the Standard Call-Out process. In the case where GFR personnel are unavailable, Dispatch will contact SC&P staff trained for First Response.

Floods:

Lewis County has had numerous 100-year floods in the past several years; this area is prone to flooding. This area may be closed to any traffic except for emergency vehicles and local traffic. In the past I-5 has been shut down. During flooding, the best way to get there may be through Littlerock or Bucoda. The City of Centralia and Chehalis as well as Lewis Co. has historically informed PSE of any wash outs or any other problems we may need to be aware of. PSE may need to isolate areas of the gas system during flooding.

Alternative Access:

If access by conventional means is unavailable, you may be able to deliver personnel and materials to the Winlock area by helicopter. The System Manager XXXXXX, XXXXXXXXX or XXXXXXXXX on duty should be called to arrange helicopter support.

PUBLIC VERSION

PSE STAFF WHO WORK IN WINLOCK

XXXXXXXXXX Gas

PSE STAFF WHO LIVE NEAR WINLOCK

Centralia, WA 98531 Home phone: XXXXXXXXXX Cell phone: XXXXXXXXXX Pager: XXXXXXXXXX

XXXXXXXXXXX Gas

XXXXXXXXXX Gas

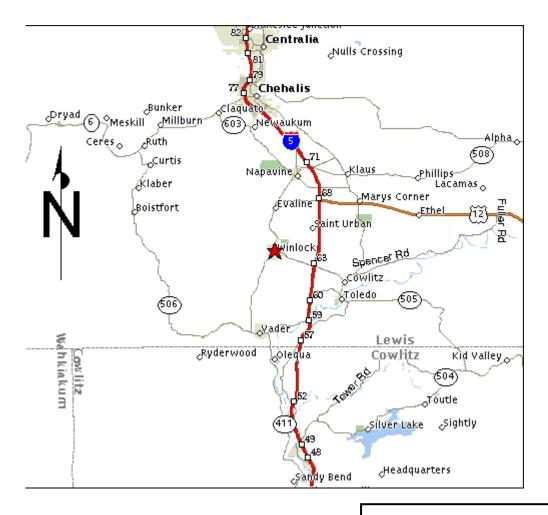
Chad Chartrey Gas

9327 Del Phi Road SW Olympia, WA 98579 Home phone: XXXXXXXXXX Cell phone: XXXXXXXXXX Pager: XXXXXXXXXX

PUBLIC VERSION

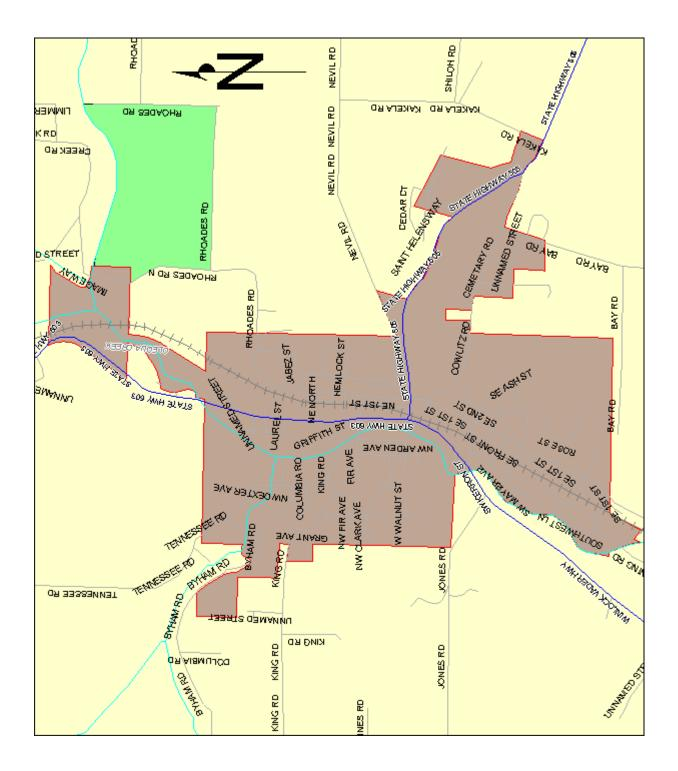
Directions (From Olympia)

> Total Estimated Driving Time from Olympia: 32 minutes Total Distance: 30.71 miles




PUBLIC VERSION

CITY MAP Winlock



OPERATIONS MAP KEY



PLAT MAP KEY



PUBLIC VERSION

8

ROLES AND RESPONSIBILITIES OF THE SERVICE PROVIDERS

Infrasource Contractors (IFS) performs the installation of new customer construction on both residential and commercial gas services. They perform gas system upgrades and replacements, as well as, gas system operation and maintenance. In addition, (IFS) responds to breaks at the request of PSE Gas Dispatch.