Puget Sound Energy

Annual Report on Program Outcome of PSE's Low Income Program

Home Energy Lifeline Program ("HELP")

For 2016 Program Year October 2016 through September 2017

Filed May 25, 2018



Table of Contents

Introduction and Background	3
Description of HELP Bill-Payment Assistance	5
HELP Bill-Payment Assistance by Fuel Type and Program Year	5
Monthly Pattern of Distribution of HELP Bill-Payment Assistance	9
HELP Bill-Payment Assistance by County Area.	12
HELP Bill-Payment Assistance and Annual Bill by County Area	13
HELP Customers Average Monthly Energy Usage	17
HELP Bill-Payment Assistance by Residential Housing Structure	
HELP Bill-Payment Assistance Impacts	19
Administration of Program	
Marketing of PSE Home Energy Lifeline Program	

Introduction and Background

Puget Sound Energy's ("PSE's") low income bill assistance program, the Home Energy Lifeline Program ("HELP"), provides bill-payment assistance to eligible PSE customers whose household is considered as a "very low-income household" per RCW 43.63A.510¹. The majority of the HELP funding is collected from all PSE customers via rates that are set by PSE's electric and natural gas tariff Schedules 129: Low Income Program.

Also, if PSE does not meet its service quality index ("SQI") benchmarks set forth in its Service Quality program and the total annual penalty dollars are less than the equivalent of \$12 per customer, the applicable SQI penalty will then be allocated to the appropriate PSE HELP funding based upon the energy service affected by each missed SQI.

PSE's HELP bill-payment assistance is separate but supplemental to the Federal Low Income Home Energy Assistance Program ("LIHEAP"), which is available year-round to eligible households. For the 2016 program year, October 2016 through September 2017, eligible households may receive up to \$1,000 per year per customer in HELP credit to offset their PSE electricity or natural gas bills, which is the same maximum as the 2009 through 2015 program years.

PSE's HELP was first implemented in accordance with Exhibit G to Settlement Stipulation Agreement approved by the Commission in consolidated Dockets UE-011570 and UG-011571 Twelfth Supplemental Order dated June 20, 2002. The HELP was further amended by the Partial Settlement Agreement approved by the Commission on January 5, 2007, in Dockets UE-060266 and UG-060267. The HELP settlement terms allow eligible very low-income customers to receive bill-payment assistance with no limitation on how the HELP bill-payment assistances are applied to any amounts owed (past, present, and future) by these customers to PSE.

On October 8, 2008, the Commission approved three additional HELP changes in its Order 12 of the consolidated Dockets UE-072300 and UG-072301 (2007 Order 12). Appendix D to the 2007 Order 12 detailed of the three changes that became effective for program years starting 2008.

- 1. HELP funding is distributed to electric and natural gas customers at the fixed ratio of 75% and 25%, respectively.
- 2. The total annual HELP funding is increased from \$10.25 million to \$15 million.
- 3. Any HELP funds not distributed to customers in any single program year will be carried over to the next program year as supplemental HELP funding.

With the merger of PSE and Puget Holdings LLC, these three changes above were further affirmed as Commitments 22, 23, and 42 of the Multi-Party Settlement Stipulation approved by the Commission on December 30, 2008, in Order 8 of Docket U-072375, Approving and Adopting Settlement Stipulation; Authorizing Transaction Subject to Conditions.

¹ RCW 43.63A.510, Affordable housing — Inventory of state-owned land:

^{(1) (}b) "Very low-income household" means a single person, family, or unrelated persons living together whose income is at or below fifty percent of the median income, adjusted for household size, for the county where the affordable housing is located.

Additional funding has been available to very low-income customers to mitigate the effect of PSE electric and natural gas rate changes (Supplemental HELP Funding Adjustment). This Supplemental HELP Funding Adjustment was described in PSE's Initial Brief in the PSE's 2009 General Rate Case ("2009 GRC") under the consolidated Dockets UE-090704 and UG-090705, as follows:

The company proposed to increase the annual level of low-income electric and natural gas bill assistance funding by the corresponding percent increase to the residential class that are approved by this Commission. The amount of this percentage increase would be added to the low income tariff in the next program year.

This Supplemental HELP Funding Adjustment had been incorporated into PSE's annual electric and natural gas Schedules 129 HELP funding requirement true-up for the HELP periods of October 1, 2010, through September 30, 2017.

On May 7, 2012, per Order 8 of the consolidated Dockets UE-111048 and UG-111049, the base funding for the low-income bill assistance program was increased to \$20.2 million, based on 0.665 percent of PSE's 2010 operating revenues. Prior funding level reflected about 0.51 percent of PSE's 2010 operating revenues. The base HELP funding is distributed to electric and natural gas customers at the fixed ratio of 75% and 25%, respectively, as set forth in 2007 Order 12.

On June 25, 2013, as a condition for the Commission's approval of PSE's Expedited Rate Filing ("ERF") and Decoupling mechanisms², the Commission ordered an increase of HELP funding of \$1.0 million per year during the three-year rate plan for the two mechanisms. The additional \$1.0 million per year became the base HELP funding to \$21.2 million for the program years starting from October, 1 2013.

For the 2016 program year of October 1, 2016, through September 30, 2017, in addition to the \$21.2 million base funds, the HELP spending was increased by the following:

- 1. Carried-over HELP of additional funding of \$ 321,076.14 from the prior program years per 2007 Order 12.
- 2. An addition of \$360,000 (\$209,263 for electric operations and \$150,737 for natural gas operations) has been made available as a result of missing one of the indices of PSE's Service Quality Program in 2015.
- 3. Supplemental HELP Funding Adjustment of \$437,381 to mitigate the effect of electric and natural gas residential Schedules No. 142: Revenue Decoupling Adjustment Mechanism rate increase, which became effective on May 1, 2017.

² Order 7 of consolidated Dockets UE-121697 and UG-121705 (Decoupling) and consolidated Dockets UE-130137 and UG-130138 (Expedited Rate Filing)

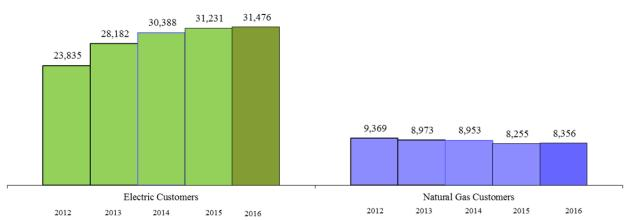
Description of HELP Bill-Payment Assistance

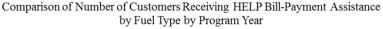
HELP Bill-Payment Assistance by Fuel Type and Program Year

The following table shows the number of PSE residential very low-income customers who received bill-payment assistance from PSE's HELP during the 2016 program year, the 12-month period of October 1, 2016, through September 30, 2017.

Electric customers:	31,476
Natural gas customers:	8,356

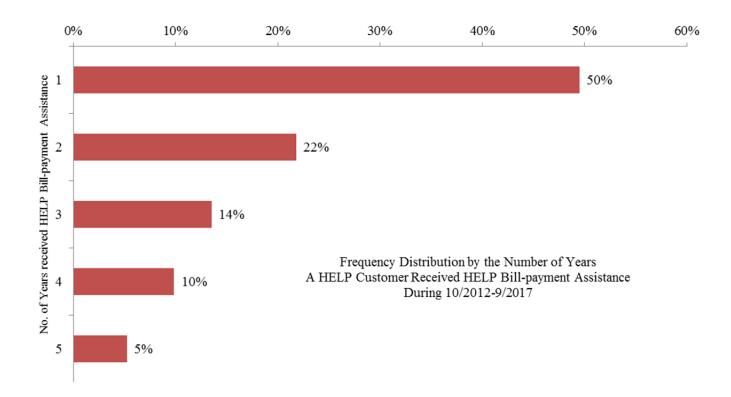
The number of eligible very low-income households that received HELP bill-payment assistance is lower than the sum of the two numbers above since some households are both PSE natural gas and electric customers. The total number of very low-income households that received bill-payment assistance is 35,771, i.e., there are 4,061 HELP households that received both PSE electric and natural services during the period of October 1, 2016, through September 30, 2017. Of the electric customers who received bill-payment assistance, 13% were also natural gas customers. Of the natural gas customers who received bill-payment assistance, 49% were also electric customers. The chart below is a comparison of the number of customers who received bill-payment assistance since 2012 by fuel type and by program year.





The number of eligible very low-income customers that received HELP bill-payment assistance as percentage of the total number of residential customers by electric and natural gas is 3.2% (31,476 out of 995,165) and 1.1% (8,356 out of 758,329), respectively.

The chart below shows the distribution of the number of years a customer received HELP billpayment assistance during the 2012-2016 program years. Half (50%) of the HELP customers received only one bill-payment assistance during those years; while 5% of HELP customers received as least one HELP assistance every year during that 5-year period.



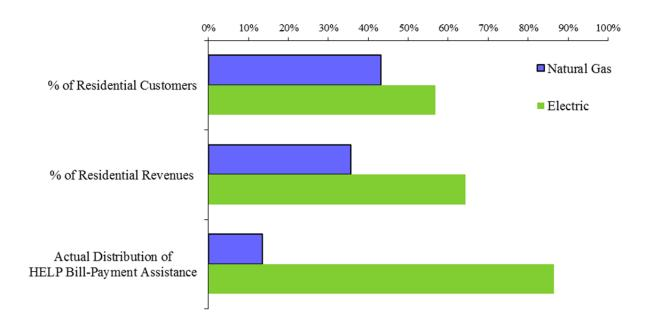
The total dollar amount of HELP bill-payment assistance distributed to customers during the 2016 program year was:

Electric	\$14,185,116
Natural Gas	\$2,220,843
Total	\$16,405,959

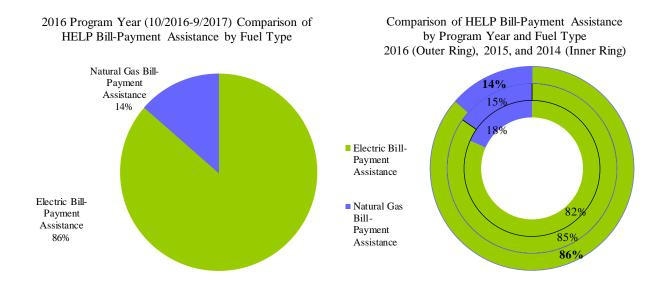
The total HELP bill-payment assistance includes the base funding, the Supplemental HELP Funding Adjustment, and the overflow prior HELP funding net of PSE program costs and agency administration fees. The base 2016 program year HELP funding was allocated as 75% for electric and 25% for natural gas as prescribed in the Appendix D to the 2007 Order 12 while the overflow funding went back to the fuel type that the bill-payment assistance was originally distributed to. The actual percentages of HELP bill-payment assistance distributed to each fuel are 86% electric and 14% natural gas for the 2016 program year.

The table and chart below shows a comparison, by fuel type, of the percentages of HELP billpayment assistance distributed with the percentages of total residential customers and total residential revenues. Electric residential customers were allocated relatively more HELP payment assistance than that of natural gas residential customers based upon the proportion of total residential revenue and total residential customer count percentages.

	% of Actual Total Distributed HELP Bill-Payment Assistance	% of Residential Customers	% of Residential Revenues
Electric	86%	57%	64%
Natural Gas	14%	43%	36%

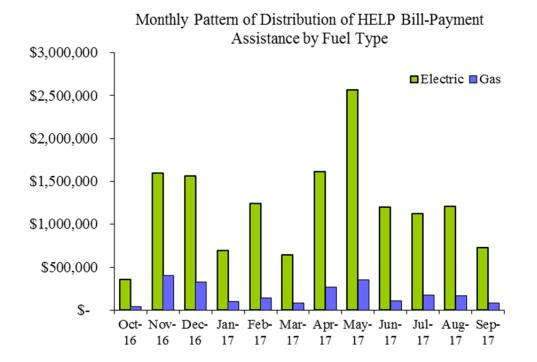


The following charts show the relative amount of bill-payment assistance distributed to eligible very low-income electric and natural gas residential customers by program year.

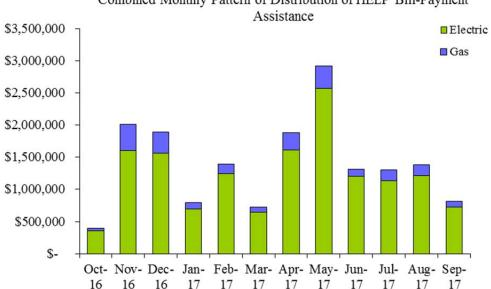


Monthly Pattern of Distribution of HELP Bill-Payment Assistance

The following two charts show the monthly pattern of distribution of HELP bill-payment assistance to eligible very low-income PSE customers during the 2016 program year by fuel type. The first chart is a side-by-side bar chart with both the electric and natural gas payment assistance.

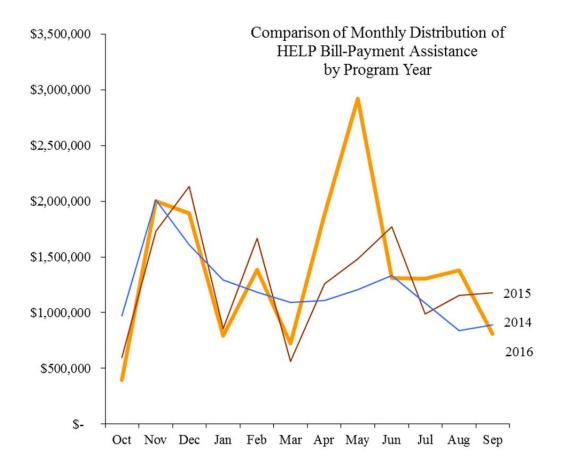


The second chart is a stacked bar chart with both the electric and natural gas payment assistance by month.

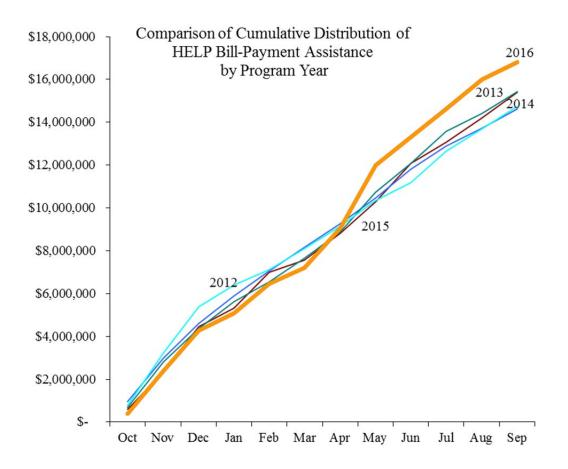


Combined Monthly Pattern of Distribution of HELP Bill-Payment

The chart below shows the combined electric and natural gas distributed HELP bill-payment assistance on a monthly basis for the 2016 program year (depicted by the heavy line) and the previous two program years (in light lines). As the qualifying low-income agencies exhaust the LIHEAP funding throughout the program year, the distribution of PSE HELP funding increased to make up the difference in the available low-income bill-payment assistance. The timing that the qualifying low-income agencies notified PSE of the eligible HELP customers also affected the monthly distribution pattern. For the 2016 HELP year, 30% of the annual amount of HELP bill-payment assistance was distributed to the eligible very-low income customers in the first four months of, October through January, before and during the peak of winter heating season.



The chart below shows a comparison of the cumulative amount of distributed HELP bill-payment assistance on a monthly basis for the 2016 program year (shown in heavy line) and the previous four program years (in light lines). The 2016 program year has the highest amount of HELP payment assistance among the five program years.

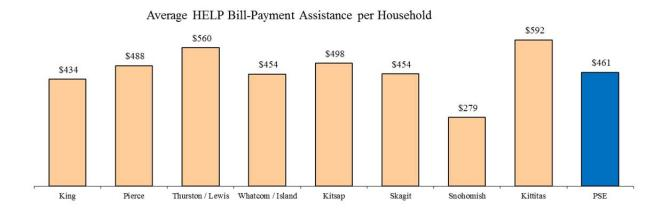


Demographics of Customer Households

HELP Bill-Payment Assistance by County Area

The average level of HELP bill-payment assistance to each eligible very low-income household is \$461 for this program year ending September 31, 2017. It is a \$27 increase from the \$434 per household of the 2015 program year. The overall average HELP bill-payment assistance per PSE energy account that received HELP bill assistance is \$414 due to the fact that 4,061 households have both PSE electric and natural gas services.

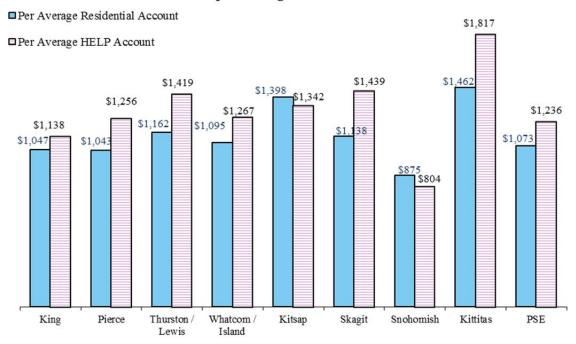
The chart below shows the average HELP bill-payment assistance per household for the various county areas in PSE's service territory. Kittitas County has the highest average of HELP bill-payment assistance per household whereas Snohomish County, where PSE provides mostly natural gas service, has the lowest average assistance amount.



HELP Bill-Payment Assistance and Annual Bill by County Area

For the purpose of comparison among all the county areas, the average residential and the HELP customer annual bill information presented in the following charts and the customer count information used in the calculation is based upon 12 months ending September 30, 2017, to coincide with the HELP period.

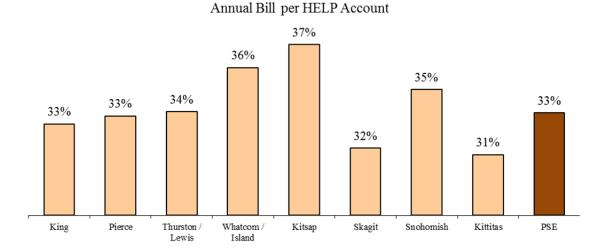
The chart below shows a comparison by county area of the average annual bill per HELP account and per PSE residential account, thus comparing the average bill of a HELP customer to the average bill a general residential customer. For the 2016 program year, the customers who received HELP bill-payment assistance had, on average, annual bills that were higher than that of average PSE residential customers. Most of the county areas show similar relationship except Kitsap and Snohomish Counties.



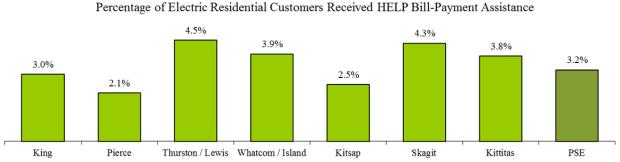
Comparision of Average Annual Bill per HELP Account and per Average PSE Residential Account

The chart below compares the ratio of average HELP bill-payment assistance per HELP account to the average annual bill per HELP account for the 2016 program year by county area. It demonstrates, on average, how much of an electric or natural gas HELP customer's energy bill was mitigated by HELP bill-payment assistance. The overall average ratio is 35%, i.e. the HELP bill-payment assistance alone could pay for 35% of a HELP customer's annual energy bills. Among the current PSE service areas, Kitsap County has the highest ratio of 37% and Kittitas County has the lowest ratio of 31%.

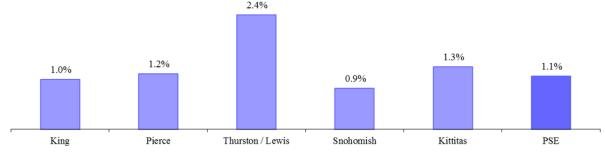
Ratio of Average HELP Bill-Payment Assistance per HELP Account to Average



The following charts show the number of eligible very low-income customers receiving HELP billpayment assistance as percentage of the number of residential customers in a county area. The overall percentages for electric and natural gas are 3.2% and 1.1%, respectively.



Percentage of Natural Gas Residential Customers Received HELP Bill-Payment Assistance



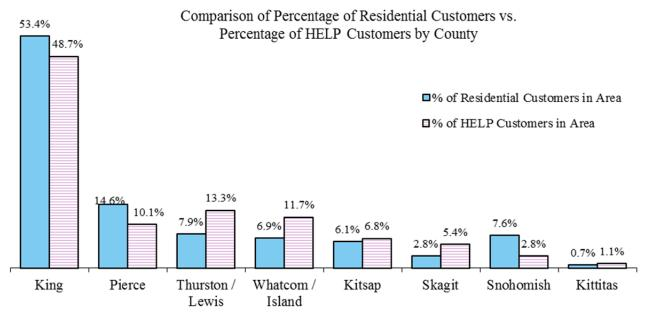
011570-011571-PSE-Cpl-ARpt-2018-Low-Income-(5-25-2018).docx Page 14 of 21

The chart below shows the percentage distribution of PSE residential customers, including both electric and natural gas, by county area along with the percentage of PSE HELP customers in that area.

Snohomish County, where PSE provides only natural gas service, and King and Pierce Counties received proportionally significantly less HELP bill-payment assistance than the rest of the county areas.

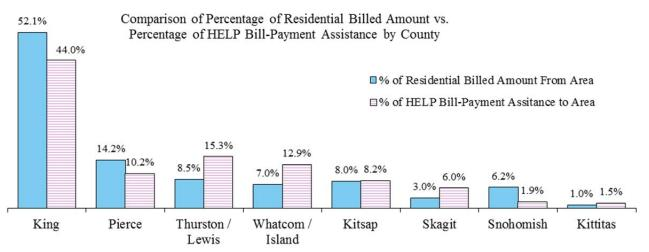
- King County has 53.4% of the PSE's residential customers but in comparison only 48.7% of the PSE HELP customers are in King County.
- 7.6% of PSE residential customers are in Snohomish County but only 2.8% of the PSE HELP customers are in the county.
- Pierce County has 14.6% of PSE residential customers but only 10.1% of the PSE HELP customers are in the county.

The other county areas--especially Thurston/Lewis, Whatcom/Island, Kitsap, Skagit, and Kittitas Counties--have higher percentages of PSE HELP customers than that of PSE residential customers in the areas.



The chart below shows the percentage by county area of PSE total residential electric and natural gas billed amount in a county area compared to the percentage of PSE HELP bill-payment assistance distributed to that area.

- Similar to the customer count comparison above, King, Pierce, and Snohomish Counties received less HELP bill-payment assistance than the rest of the county areas in terms of the residential billed amount.
- 6.2% of PSE residential billed amount came from Snohomish County but only 1.9% of the PSE HELP bill-payment assistance went to the area. The results for King County were 52.1% and 44.0%, respectively.
- Thurston/Lewis, Whatcom/Island, Skagit, and Kittitas Counties received higher percentages of PSE HELP bill-payment assistance than that of PSE residential billed amount from these areas.

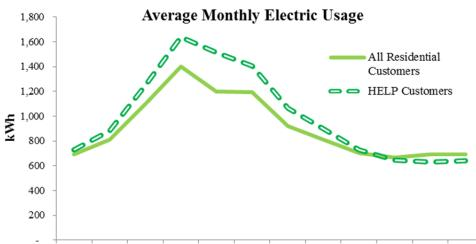


HELP Customers Average Monthly Energy Usage

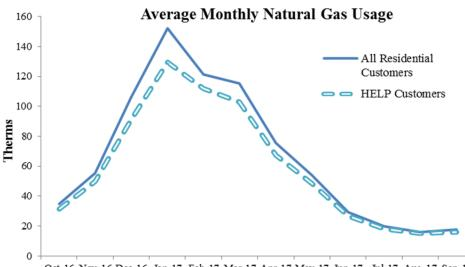
The following charts show the patterns of the average monthly energy usage of PSE HELP customers in comparison with that of all PSE residential customers for the 2016 program year of October 1, 2016, through September 30, 2017, by electric and natural gas,.

The data is based upon the customers who received either electric and/or natural gas PSE HELP assistance/s during the 2016 program year. Both natural gas and electric usage of a PSE HELP customer are included in the analysis, e.g., the average natural gas monthly usage chart reflects includes the natural gas usage of both natural gas and electric PSE HELP bill-assistance recipients.

For this reporting period of October 2016 through September 2017, PSE HELP customers, in general, had higher average electric monthly usage than that of PSE residential customers except during the summer months. For the natural gas usage, the HELP customers' average monthly usage was less than or same as that of PSE residential customers.



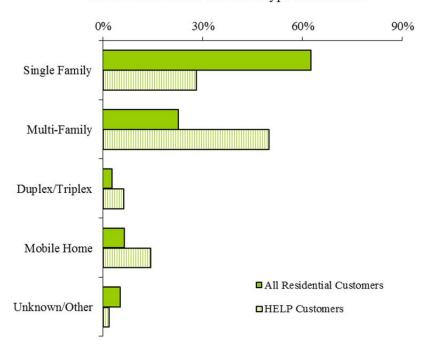
Oct-16 Nov-16 Dec-16 Jan-17 Feb-17 Mar-17 Apr-17 May-17 Jun-17 Jul-17 Aug-17 Sep-17

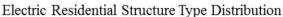


Oct-16 Nov-16 Dec-16 Jan-17 Feb-17 Mar-17 Apr-17 May-17 Jun-17 Jul-17 Aug-17 Sep-17

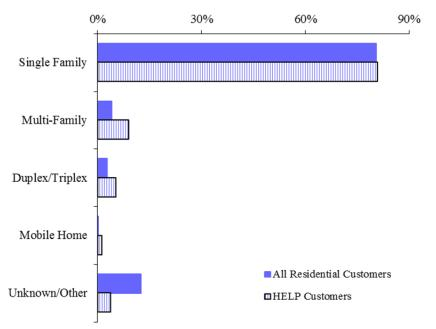
HELP Bill-Payment Assistance by Residential Housing Structure

The two charts below show comparisons by fuel type and residential housing structure type between PSE residential customers and the eligible very low-income customers who received HELP bill-payment assistance during the 2016 program year. Electric HELP customers were more likely to live in a multi-family structure whereas natural gas HELP customers were mostly living in a single-family structure.



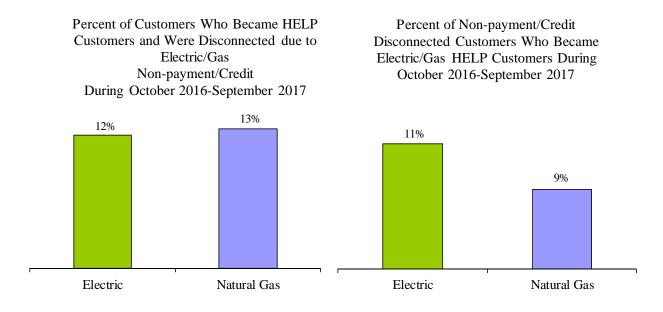


Natural Gas Residential Structure Type Distribution



HELP Bill-Payment Assistance Impacts

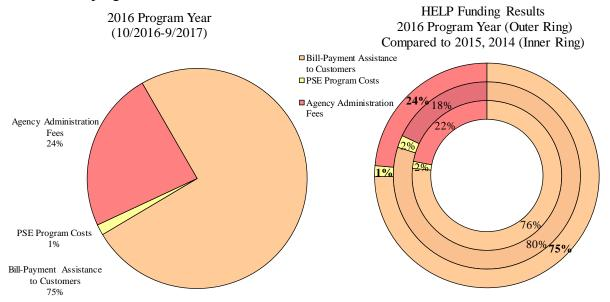
The two charts below show the relationship between the very low income customers who became eligible HELP customers during the 2016 HELP period of October 2016 through September 2017 and the non-payment/credit disconnections associated with these customers that occurred during the same HELP period. These two charts only show what happened to these customers during the period of October 2016 through September 2017 and do not indicate which event occurred first, namely the receipt of HELP assistance or the non-payment/credit disconnection. The first chart highlights the percentage of customers who became eligible HELP customers and were also disconnected due to non-payment/credit during the period by fuel. Overall, 12% of these 2016 PSE HELP customers experienced non-payment/credit disconnection. The second chart highlights the percentage of non-payment/credit disconnected customers who became eligible HELP customers during the period. The combined percentage for both electric and natural gas non-payment/credit disconnected customers is 10%.



Administration of Program

During the 2016 program year, there were eleven qualifying low-income agencies administering PSE's HELP and distributing bill-payment assistance to PSE customers. In addition to the distribution of the HELP bill-payment assistance to eligible low-income customers, these agencies also received allotment of funds from PSE for administrative fees to run the HELP and related support services such as customer education, eligibility evaluation, bill-assistance amount determination, and other services.

The charts below illustrate the allocation of the HELP administration costs and bill-payment assistance to customers by program year. For the 2016 program year, the overall agency administration fees comprised about 24% of the total actual spending of the HELP and PSE's own administrative program costs were 1%.



Marketing of PSE Home Energy Lifeline Program

The following are some highlights regarding the marketing of the HELP during the 2016 program year, October 2016 through September 2017:

- December 2016, March 2017, May 207, and September 2017 issues of PSE's customer newsletter featured HELP related article. The newsletter accompanies customer paper and electronic bill statements and directs customers to contact an energy-assistance agency at 1-866-223-5425.
- In February 2017, all billing envelopes included messaging about payment options and payment assistance programs.
- Bill payment and weatherization assistance for income-eligible customers website information is live 24/7 throughout the year at pse.com.
- Multilingual HELP brochures in English, Spanish, Russian, Korean, and Vietnamese with information about income eligibility and assistance centers were available at low income agencies, in PSE customer service offices, and posted on PSE.com. Brochures were updated in November 2014 and have posted online at pse.com since the update.
- The multilingual recorded telephone line (1-866-223-5425) about the HELP and options for local agency contact information (English, Spanish, Russian, Korean and Vietnamese) was accessible 24/7.
- The Bellingham Herald, February 12, 2017, *You'll be really tired of winter when you see your heating bill*, <u>http://www.bellinghamherald.com/news/local/article131834399.html</u>
- Kitsap Sun, Feb 18, 2017, *Low temperatures bring stress of high electric bills*, <u>https://www.kitsapsun.com/story/news/local/2017/02/18/low-temperatures-bring-stress-high-electric-bills/98020616/</u>
- PSE news release at PSE.com, June 30, 2017, More than \$7 million remains available to help PSE customers, https://pse.com/aboutpse/PseNewsroom/NewsReleases/Pages/Millions-remain-available-tohelp.aspx
- Auburn Reporter, July 7, 2017, *More than \$7 million remains available to help PSE customers*, <u>http://www.auburn-reporter.com/business/more-than-7-million-remains-available-to-help-pse-customers/</u>