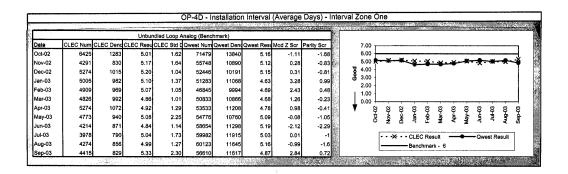
						1.	ana si na alama	ered all the	ter water and an	a storage star			Charles and					day.	10.75	SUNNI-	Lines	in an
			Unbur	ndled Loop A	Analog (Bend	hmark)																
Date	CLEC Num	CLEC Dend	CLEC Resu	CLEC Std D	Qwest Num	Qwest Den	Qwest Resu	Mod Z Scr	Parity Scr	1999 - 19		100.00%	5.3	v.,	x	N			. x	· × -	× -	×
Oct-02	2069	2097	98.66%	11.48%	13189	13768	95.79%	-6.1	-4.71		•	98.00% 96.00%	î	^		\sim	ו	-	-	-8-	÷	•
Nov-02	1320	1335	98.88%	10.54%	10340	10841	95.38%	-5.74	-4.49		1	94.00%	-	•	•	•	-					
Dec-02	2267	2279	99.47%	7.24%	9642	10146	95.03%	-8.82	-6.36		ğ	92.00%	-									
Jan-03	1591	1611	98.76%	11.07%	10516	11034	95.31%	-6.12	-4.72	1997 - 19	ø	90.00%	+									
Feb-03	1525	1548	98.51%	12.10%	9576	9962	96.13%	-4.53	-3.75			88.00% 86.00%	1									
Mar-03	1698	1715	99.01%	9.91%	10473	10819	96.80%	-4.83	-3.93			84.00%	1									,
Apr-03	1590	1617	98.33%	12.81%	10865	11169	97.28%	-2.43	-2.48	9			9	ğ	Ş	ι Ģ	88	ខុ	ş	3	8	ş
May-03	1518	1532	99.09%	9.52%	10470	10722	97.65%	-3.47	-3.11	8.0			ġ.	ş	Š.	lan l	de la	₹ I	May	'n	훅	Ā
Jun-03	1511	1531	98.69%	11.35%	10991	11259	97.62%	-2.59	-2.57	8.6 17				-				-	-			
Jul-03	1354	1375	98.47%	12.26%	11560	11875	97.35%	-2.46	-2.49		-	× -	• CL	EC I	Resul	lt			-Qw	est Re	sult	
Aug-03	1403	1418	98.94%	10.23%	11270	11598	97.17%	-3.8	-3.31				Be	inchr	nark	- 90%	6					1
Sep-03	1436	1485	96.70%	17.86%	11261	11573	97.30%	1.35	-0.18	ŝ/												

Qwest Perf Results - PID (14-State 271 PID 5.0)

OP-3E - Installation Commitments Met (Percent) - Interval Zone Two Unbu Idled Loop Analog (Benchmark Date CLEC Num CLEC Dend CLEC Res CLEC Std E est Num rest Der vest Res lod Z Scr Parity Scr 100.00% Oct-02 62 98.00% 96.00% 94.00% 92.00% 90.00% 88.00% 86.00% 84.00% 62 100.009 0.00% 2113 2241 94.29% -1.91 -2.1 lov-02 68 70 97.14% 16.66% 1607 1721 93.389 -1.24 -1.76 147 170 106 Dec-02 146 99.32% 8.22% 1619 1747 -2.97 -2.95 Good 92.67% -2.81 Jan-03 168 105 145 152 69 124 98.82% 10.78% 1677 1810 92.65% -2.79 Feb-03 99.06% 9.67% 1585 1669 94.97% 95.72% -1.87 -2.45 -2.14 -2.49 145 156 Mar-03 100.009 0.00% 1677 1752 Apr-03 97,44% -0.94 -1.66 15.81% 1816 1894 95.88% -1.57 Jun-03 Jul-03 Oct-02 Dec-02 Jan-03 Feb-03 Mar-03 Apr-03 May-03 May-03 Jun-03 69 124 Vov-02 Vug-03 Sep-03 100.00% 0.00% 1737 1809 96.029 -2.01 100.00% 0.00% 1795 1871 95.949 -2.22 -2.35 316 269 180 316 269 Jul-03 100.00% 0.00% 1931 1990 97.04% -2.89 -3.19 -2.75 -2.94 - - -X - - CLEC Result - Qwest Result ug-03 100.00% 0.00% 1804 1882 95.86 Benchmark - 90% Sep-03 100.009 0.00% 178 1852 96.44 -2.5 -2 46

Washington

Qwest Perf Results - PID (14-State 271 PID 5.0)

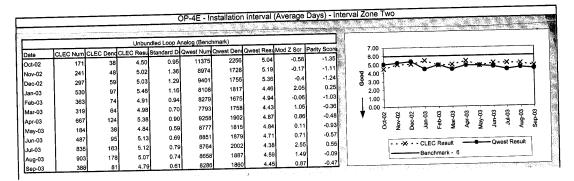


Washington

Washington

Washington

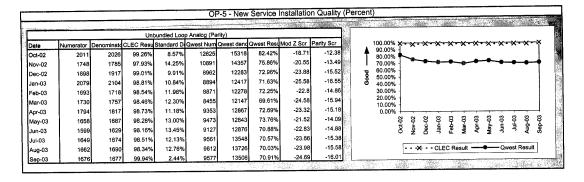
Qwest Perf Results - PID (14-State 271 PID 5.0)



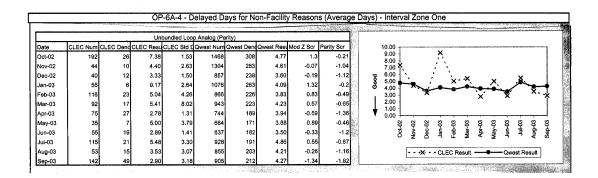
Washington

Washington

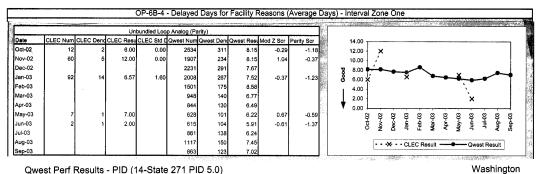
Qwest Perf Results - PID (14-State 271 PID 5.0)



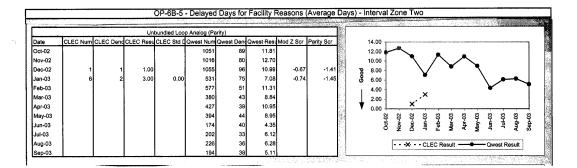
Qwest Perf Results - PID (14-State 271 PID 5.0)



Washington



Qwest Perf Results - PID (14-State 271 PID 5.0)



Washington

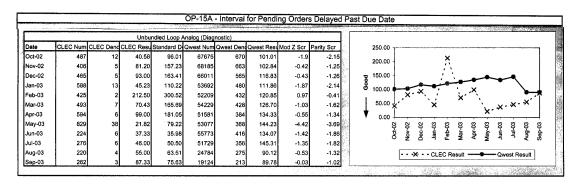
Qwest Perf Results - PID (14-State 271 PID 5.0)

			Ųn	bundled Loo	p Analog (Pa	rity)														
Date	CLEC Num	CLEC Dend	CLEC Resu	CLEC Std D	Qwest Num	Qwest Den	Qwest Resu	Mod Z Scr	Parity Scr		8.00 T									
Oct-02					207	46	4.50			20.82 11.11	7.00 -		*			-		R		
Nov-02	10	2	5.00	0.00	186	40	4.65	0.51	-0.69		6.00 -		$^{\prime}$	- 1	٢.		_ /	1		
Dec-02					256	37	6.92				5.00	 ¥		Γ.	. \ .	/×`	\checkmark	-	$\mathbf{\mathbf{x}}$	
Jan-03					225	61	3.69			1. m	8 4.00 3.00			8 ×	Υ¥		•		¥	-
Feb-03	4	1	4.00		229	37	6.19	-0.19	-1.11		1 2.00									
Mar-03					119	34	3.50			200	1.00									
Apr-03	18	4	4.50	0.58	259	42	6.17	-0.23	-1.14		V 0.00			.,	····-					
May-03					135	33	4.09				Ş	8	8	88	3 8	ş	ទុ	3 8	ę	Ę
Jun-03					265	40	6.62				ö	-jo	é	ie fai	Nar G	Ş.	Aay.	\$ \$	- Śŋ	6
Jul-03					172	33	5.21		1.1	807 875	-	-	-				•			
Aug-03					145	43	3.37						× • •	CLEC	Result		<u> </u>	west F	Result	
Sep-03					133	31	4.29													

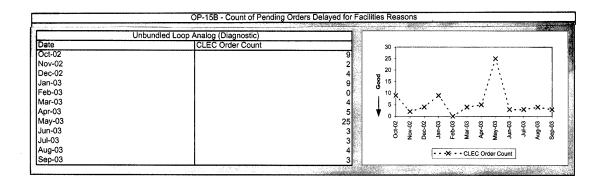
Washington

Wasnington

Qwest Perf Results - PID (14-State 271 PID 5.0)



Qwest Perf Results - PID (14-State 271 PID 5.0)

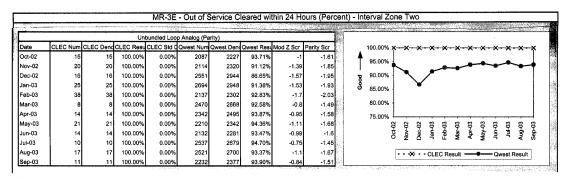


Qwest Perf Results - PID (14-State 271 PID 5.0)

Washington

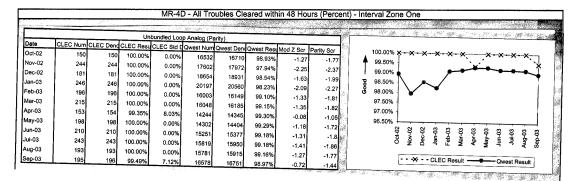
					Carles 1		and an	1997 B	1000	(9-7) 		100		10000	100 - C	10.798	200000		202.00	1992	1.1.1	100
					p Analog (Pa				8	<u></u>						eici i f					- 23.	1000
Date	CLEC Num	CLEC Dend	CLEC Resu	CLEC Std E	Qwest Num	Qwest Den	Qwest Resu	Mod Z Scr	Parity Scr		100.00%		×	×	¥	¥						
Oct-02	131								-2.43	▲	100.00%	Ϋ́.	~	^	~ `	<u> </u>	···×		• x •	×-	×	Ϋ́
Nov-02	220	220	100.00%	0.00%	11179	13157	84.97%	-6.19	-4.76	8	95.00%	*				~		_	-	-8		•
Dec-02	163	163	100.00%	0.00%	12746	14057	90.67%	-4.07	-3.48		90.00%			~	/	-						
Jan-03	227	227	100.00%	0.00%	13348	15029	88.82%	-5.31	-4.23	ĝ		1	\checkmark		•							
Feb-03	174	174	100.00%	0.00%	10858	11680	92.96%	-3.6	-3.19	ľ	85.00%		•									
Mar-03	172	172	100.00%	0.00%	11270	11831	95.26%	-2.91	-2.77	8	80.00%	-										1
Apr-03	128	129	99.22%	8.77%	9810	10214	96.04%	-1.84	-2.12	đ	75.00%											
May-03	145	145	100.00%	0.00%	10097	10504	96.13%	-2.4	-2.46		75.00%	2	2	8	s s	3 8	g	ß	g	ġ	ŝ	ч 8
Jun-03	166	167	99.40%	7.72%	10742	11312	94.96%	-2.6	-2.58			τġ.	ž	Ϋ́,			2 2	2	2	긐	5	Ž.
Jul-03	191	192	99.48%	7.20%	11090	11688	94.88%	-2.87	-2.74	1		0	Ž	ð.	Ξů	ĭΣ	∢	ž	Ť	7	¥	w,
Aug-03	146	147	99.32%	8.22%	10945	11582	94.50%	-2.55	-2.55						I EC	Deaul		•		est Re		1
Sep-03	158	160	98.75%	11.11%	11695	12378	94.48%	-2.35	-2.43	2		Ľ	~		LEU	Resul			-uw	est Re	esult	J

Washington



Washington

Qwest Perf Results - PID (14-State 271 PID 5.0)

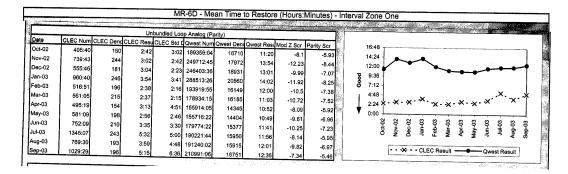


Washington

Qwest Perf Results - PID (14-State 271 PID 5.0)

			Un	bundled Loo	p Analog (Pa	arity)															
Date	CLEC Num	CLEC Dend	CLEC Resu	CLEC Std D	Qwest Num	Qwest Den	Qwest Resu	Mod Z Scr	Parity Scr		100.00%	×	×>	(X	- × ·	-×	×	xx		X	-)
Oct-02	15	15	100.00%	0.00%	3217	3248	99.05%	-0.38	-1.23		▲ 99.50%	1						~		۸	
Nov-02	22	22	100.00%	0.00%	3309	3375	98.04%	-0.66	-1.4	È.	99.00% 98.50%	N				1	-	•	¥		۲
Dec-02	16	16	100.00%	0.00%	4060	4180	97.13%	-0.69	-1.42		X 98.00%	1)	R	P	~	-					
Jan-03	27	27	100.00%	0.00%	4080	4151	98.29%	-0.68	-1.42	14	ğ 97.50%	-	\mathbf{i}	/							
Feb-03	39	39	100.00%	0.00%	3203	3266	98.07%	-0.87	-1.53		97.00%	1		•							
Mar-03	8	8	100.00%	0.00%	3549	3608	98.36%	-0.36	-1.22		96.50% 96.00%	1									
Apr-03	15	15	100.00%	0.00%	3468	3505	98.94%	-0.4	-1.24		95.50%	1	,,								_
May-03	22	22	100.00%	0.00%	3232	3262	99.08%	-0.45	-1.27	6		8 1	3 8	3	ę	ş	ş	8 8	ş	នុ	8
Jun-03	16	16	100.00%	0.00%	3204	3223	99.41%	-0.31	-1.19	1		ö.	ģ ģ	š įs	ę	Mar-	Ş.	ya y	흑	Śn	ę
Jul-03	11	11	100.00%	0.00%	3574	3616	98.84%	+0.36	-1.22					• •	-	-		- '		-	
Aug-03	18	18	100.00%	0.00%	3593	3617	99.34%	-0.35	-1.21				•ו •	- CL	EC Re	suit •		C	west I	Result	7
Sep-03	12	12	100.00%	0.00%	3322	3360	98.87%	-0.37	-1.22			L	-								_

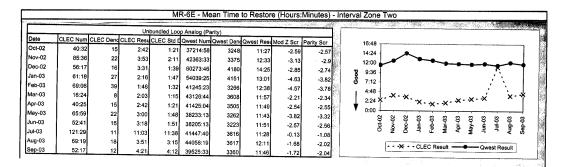
Washington



Washington

Washington

Qwest Perf Results - PID (14-State 271 PID 5.0)



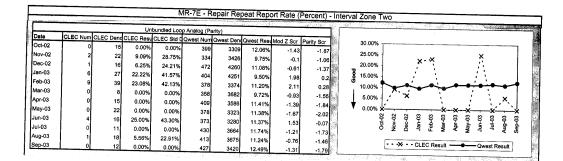
Qwest Perf Results - PID (14-State 271 PID 5.0)

MR-7D - Repair Repeat Report Rate (Percent) - Interval Zone One Unbundled Loop Analog (Parity) Date LEC Num CLEC Dend CLEC Resu LEC Std 0 vest Num Qwest Dend est Resu od Z Scr Parity Scr Oct-02 27 20.00% 18.00% 16.00% 14.00% 12.00% 10.00% 8.00% 6.00% 4.00% 2.00% 0.00% 20.00% 150 18.00% 38 42 196 17150 11.45% 2.36 0.4 Nov-02 17 24 6.97% 25.46% 1732 1837 9.43% -1.31 Dec-02 -1.79 16 181 8.84% 28.39% 1875 19429 9.65% -0.37 -1.22 Jan-03 24 15 246 9.76% 29.679 2189 21127 Good 10.36% -1.19 -1.78 Feb-03 -0.31 196 7.65 26.58% 1737 16605 10.469 -1.28 Mar-03 12 10 16 17 22 215 5.589 22.96% 1671 16598 10.07% -2.17 -2.32 Apr-03 154 6.49% 24.649 138 14655 9.46% -1.25 -1.76 May-03 198 8.08% 27.259 1290 14709 8.77% -0.34 -1.21 Jun-03 210 Oct-02 Nov-02 Clo-Clo Jan-03 8.10% 27.289 1541 15670 Feb-03 Apr-03 Mar-03 9.83% -0.84 -1.51 Jul-03 243 193 9.05% 28.69% 1599 16234 9.85% -0.41 -1.25 Aug-03 28 14.51% 35.229 1624 16222 10.01% 1.98 0.2 Sep-03 · · ·× 16 - - CLEC Result 1680 27.38 1705 -1.49 0.8

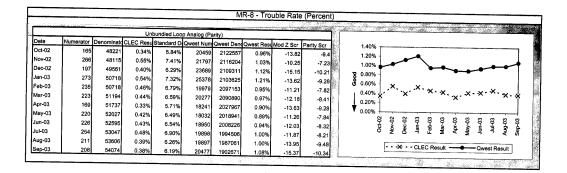
Washington

Washington

Washington



Qwest Perf Results - PID (14-State 271 PID 5.0)



Qwest Perf Results - PID (14-State 271 PID 5.0)

MR-10 - Customer-Related Trouble Reports (Percent) Unbundled Loop Analog (Diagnostic) Dąte Oct-02 CLEC Num CLEC Dend CLEC Resu CLEC Std Qwest Num Qwest Deng Qwest Result od Z Scr arity Scr 45.00% 115 28 41.079 49.20 1246 3293 37.869 1.3 -0.33 40.00% ov-02 122 108 388 31.449 46.439 1230 34105 36.09% -2.15 -1.89 305 388 Dec-02 35.41% 30.00% 47.829 13523 37212 -1.2 -2.49 36.34% -0.34 Jan+03 115 25.00% Good 29.64% 45.67% 14052 39430 35.64% -2.46 20.00% 346 337 Feb-03 111 114 32.08% 46.689 11021 -1.82 -1.34 -1.75 31000 35.55% -1.34 15.00% Mar-03 10.00% 5.00% 0.00% 33.83% 47.31% 1106 31343 35.31% -0.56 Apr-03 81 86 116 79 83 250 32.40% 46.80% 10332 28573 36.16% -1.23 ¥ May-03 306 342 28.10% 44.95% 10013 2804 35.70% -2.78 -2.68 Jun-03 Jul-03 33.92% Nov-02 Dec-02 Jan-03 Feb-03 Apr-03 May-03 Jun-03 Oct-02 Mar-03 Jul-03 Aug-03 47.349 10252 29202 35.11% -0.46 -4.36 -1.28 333 23.72% 42.549 10812 30710 35.21% -3.65 Aug-03 294 28.23% 45.01% 10895 30792 35.389 -2.55 -2.55 - - -X - - CLEC Result -Sep-03 29. 28.52 45.15 -Qwest Result 11130 3160 35.21 -2.45 2 20